ISSN 0040-2176

UDC: 62(062.2) (497.1)

TEHNIKA®

GODINA LXX 2015.

ČASOPIS SAVEZA INŽENJERA I TEHNIČARA SRBIJE



ΤΕΗΝΙΚΑ

ČASOPIS SAVEZA INŽENJERA I TEHNIČARA SRBIJE

ISSN 0040 - 2176

UDC: 62 (062. 2) (497.1)

Izdavač: SAVEZ INŽENJERA I TEHNIČARA SRBIJE, Beograd

Kneza Miloša 7a, Telefon: (011) 32 35 891, Fax: 32-30-067 www.sits.org.rs; e-mail:tehnika@sits.rs; office@sits.rs Tekući račun Saveza inženjera i tehničara Srbije broj: 170-260-10 kod Unicredit banke Beograd PIB 100289838, Matični broj 07009909

ZA IZDAVAČA

Mr BRANISLAV VUJINOVIĆ, generalni sekretar Saveza inženjera i tehničara Srbije

GLAVNI I ODGOVORNI UREDNIK

Prof. dr SMILJAN VUKANOVIĆ, Saobraćajni fakultet, Beograd

UREĐIVAČKI ODBOR

Prof. dr *DRAGAN USKOKOVIĆ*, (Novi materijali); prof. dr *BRANKO BOŽIĆ*, (Naše građevinarstvo); prof. dr *BOŽO KOLONJA*, (Rudarstvo, geologija i metalurgija); prof. dr *BOŠKO RAŠUO*, (Mašinstvo); prof. dr *VUJO DRNDAREVIĆ*, (Elektrotehnika); prof. dr *SMILJAN VUKANOVIĆ*, (Saobraćaj); prof. dr *VUJADIN VEŠOVIĆ*, (Menadžment); mr *ZORAN PENDIĆ*, (Kvalitet - IMS, standardizacija i metrologija)

Tehnički urednici

Olja Jovičić i Olivera Ćosović

U FINANSIRANJU IZDAVANJA ČASOPISA "TEHNIKA" UČESTVUJE MINISTARSTVO PROSVETE, NAUKE I TEHNOLOŠKOG RAZVOJA REPUBLIKE SRBIJE

CIP – Каталогизација у публикацији Народна библиотека Србије, Београд 62

TEHNIKA : časopis Saveza inženjera i tehničara Srbije / glavni i odgovorni urednik Smiljan Vukanović. - God. 1, br. 1 (1946)-. - Beograd : Savez inženjera i tehničara Srbije, 1946- (Zemun : Graficki atelje "Dunav"). -29 cm Dvomesečno. - Ima podzbirke: Novi materijali = ISSN 0354-2300, Naše građevinarstvo = ISSN 0350-2619, Rudarstvo, geologija i metalurgija = ISSN 0350-2627, Mašinstvo = ISSN 0461-2531, Elektrotehnika (Beograd) = ISSN 0013-5836, Saobraćaj = ISSN 0558-6208, Menadžment = ISSN 1450-9911, Kvalitet, standardizacija i metrologija = ISSN 2334-7368 ISSN 0040-2176 = Tehnika (Beograd) COBISS.SR-ID 2527490

Radovi objavljeni u časopisu "Tehnika" prema podacima sa kojima raspolaže Redakcija redovno se referišu u uglednim svetskim referalnim časopisima: Geotechnical Abstracts, Metals Abstracts, Chemical Abstracts, Electrical and Electronics Abstracts, Science Abstracts, Ergonomics Abstracts i referativnim žurnalima VINITI-a.

Takođe se obrađuju za inostrane baze podataka: SAIDC-el (ISKRA,SL), SAIDC-gr (CTK, SL), INSPEC (IEEE, UK), METADEX (M. I., UK), CASEARCH (CA, USA)

Rukopisi i crteži se ne vraćaju.

Kompjuterski slog:

Savez inženjera i tehničara Srbije Telefon: (011) 32 35 891

Štampa: Graficki atelje "Dunav", Zemun

Tiraž: 280 primeraka

TEHNIKA

NOVI MATERIJALI

New Material – Nouveaux matériaux – Neue Materialien – Новые материалы

GODINA 24 - 2015.

BROJ 3

ODGOVORNI UREDNIK

Prof. dr Dragan U s k o k o v i ć, Institut tehničkih nauka SANU, Beograd

GOST UREDNIK

Dr Smilja Marković, Institut tehničkih nauka SANU, Beograd

REDAKCIONI ODBOR:

- Prof. dr Vera Dondur, Univerzitet u Beogradu, Fakultet za fizičku hemiju, Beograd
- Dr Nenad I g nj a t o v i ć, Institut tehničkih nauka SANU, Beograd
- Dr Slobodan M i l o nj i ć, Institut za nuklearne nauke "Vinča", Beograd
- Prof. dr Nebojša Mitrović, Univerzitet u Kragujevcu, Tehnički fakultet, Čačak
- Prof. dr Milenko Plavšić, Univerzitet u Beogradu, Tehnološko-metalurški fakultet, Beograd

Prof. dr Zoran Popović, Institut za fiziku, Zemun

- Prof. dr **Dejan R a k o v i ć**, Univerzitet u Beogradu Elektrotehnički fakultet, Beograd
- Prof. dr Mira V u k č e v i ć, Univerzitet Crne Gore, Metalurško-tehnološki fakultet, Podgorica

REDAKCIJA I ADMINISTRACIJA: Savez inženjera i tehničara Srbije, 11000 Beograd, Kneza Miloša 7a/I, Telefon (011) 32 35 891, Fax (011) 32 30 067

SADRŽAJ – TEHNIKA 3/2015

NOVI MATERIJALI

Originalni naučni raovi	
Stoja Milovanović, Milica Pantić, Jasna Ivanović, Irena Žižović, Uticaj pripreme hitozan gelova na natkritičnu impregnaciju sa timolom	391
Nataša Obradović, Tanja Krunić, Ivana Damnjanović, Maja Vukašinović-Sekulić, Marica Rakin, Marko Rakin, Branko Bugarski, Influence of Whey Proteins Addition on Mechanical Stability fo Biopolymer Beads with Immobilized Probiotics	397
Jovana Ilić, Aleksandar Grujić, Mirko Stijepović, Jasna Stajić Trošić, Branko Bugarski, Uticaj molekulske mase trejserskih indikatora na kontrolisano otpuštanje iz alginatnih mikročestica	401

NAŠE GRAĐEVINARSTVO

Stručni radovi

Ana Vukadinović, Jasmina Radosavljević, Milan Protić, Dejan Ristić, Mere za poboljšanje	
energetske efikasnosti zgrada	409
Slobodan Radovanović, Ljiljana Brajović, Maja Pavić, Srđan Đurić, Sanja Ranđelović, Vladimir	
Milivojević, Merenje nagiba kod gravitacionih betonskih brana primenom	
instrumenta tiltmetar	415

RUDARSTVO, GEOLOGIJA I METALURGIJA

Originalni naučni rad	
Goran Tasev, Todor Serafimovski, Industrial Contamination of Soil Related to Some Active and Closed Mine Facilities in the Republic of Macedonia	. 425
Pregledni rad	
Petar Dokmanović, Zoran Nikić, Analiza (ne)održivosti aktuelne strategije vodosnabdevanja u Srbiji	. 433
MAŠINSTVO	

Pregledni radovi	
Gyla Mester, Merenje rezultata naučnog rada	. 445
Snežana Golubović, Boško Rašuo, Vojkan Lučanin, Savremeni trendovi u dizajnu vozova	
velikih brzina	. 455
Stručni rad	
Duško Salemović, Aleksandar Dedić, Milorad Vrakela, Dragan Halas, Idejno rešenje i termički	
proračun uređaja za završno hlađenje Jaffa biskvita u ad "Jaffa" - Crvenka	. 463

Industrial Contamination of Soil Related to Some Active and Closed Mine **Facilities in the Republic of Macedonia**

GORAN K. TASEV, University Goce Delcev,

Original scientific paper

Faculty of natural and technical sciences, Štip, R.Macedonia UDC:504.5:669.24/6 (497.7) TODOR SERAFIMOVSKI, University Goce Delcev,

Faculty of natural and technical sciences, Stip, R.Macedonia

Several industrial pollution sources at the territory of the Republic of Macedonia, were studied, one Pb-Zn mine with mill, one copper mine with mill and copper leaching facility, as well as one former Pb-Zn smelting facility near the city of Veles and one Fe-Ni smelting facility near the city of Kavadarci. The concentrations of heavy metals at Veles hot-spot were in the range: 20+1823 mg kg⁻¹Pb, 29÷2395 mg kg⁻¹Zn, 28÷65 mgkg⁻¹Cd, 27÷82 mg kg⁻¹Cu, 39÷164 mg kg⁻¹Ni, 508÷938 mgkg⁻¹Mn and 1.6÷3.8% Fe, all of them being above Dutch standard optimal values. The vicinity of the Feni plant displayed concentrations of heavy metals as follows: 16÷31 mg kg⁻¹Pb, 117÷286 $mgkg^{-1}Zn$, 13÷24 mg kg⁻¹Co, 42÷119 mg kg⁻¹Cu, 158÷292 mg kg⁻¹Ni, 119÷236 mg kg⁻¹ Cr and 2.24÷3.79% Fe. Airborne dust measurements around the Zletovo mine displayed multiplexed above standard values, with an exception of nickel, there enrichment factors ranged from mediate ones such were those for copper of 20.8, cadmium of 28.7, arsenic of 32.5 up to high ones for zinc with 341.7 and lead 925. Soil samples around the Zletovo mine displayed: 19.3-76.9 g kg⁻¹ Fe, 643-28000 mg kg⁻¹ Mn, 42.3-529.66 mg kg⁻¹ Pb and 138-3240 mg kg⁻¹ Zn. Finally around the Bucim copper mine the results displayed the following findings: 13.1+225 mg kg⁻¹ As, 0.67+17.9 mg kg⁻¹ Cd, $30.1 \div 171$ mg kg⁻¹ Cr, $17.8 \div 1734$ mg kg⁻¹ Cu, $9.8 \div 69.4$ mg kg⁻¹ Ni, $46 \div 3456$ mg kg⁻¹ Pb, 88÷3438 mg kg⁻¹ Zn, 169÷998 mg kg⁻¹ Mn, 0.73÷5.02% Fe.

Keywords: heavy metals, contamination, mines, anthropogenic, R. Macedonia.

INTRODUCTION

As major polluted localities, confirmed even with our latest results, are the areas around the former Pb-Zn smelting plant located at the Veles city limits, active ferro-nickel plant located in the well known wine region of Kavadarci, active lead and zinc mines with their respective tailing dams in Eastern Macedonia (Zletovo) and active open pit of the Buchim copper mine with large waste dump and tailing dam (Figure 1).

Preventive measures are a must where mine and mine related plant are processing and produce significant environmental influx, so understanding the environmental impact of these processes is crucial. Metal mining has traditionally been an important part of the economy of the Republic of Macedonia and recently increased in importance due to governmental efforts to stimulate mining through renewed exploration and development, though the country relies on its agriculture and must safeguard its soil and water resources. Pollution from active and past mining related processing represents significant problem in some parts of the country.

Paper accepted: 18.05.2015

The problem continuously is solved at active mines/plants while the problem is harder to solve at those with ceased production (Veles former Pb-Zn smelting plant etc.).

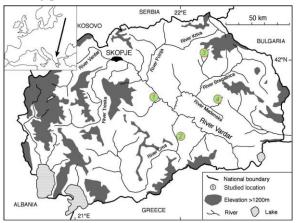


Fig. 1. Studied locations of anthopoghene pollution 1. Former Pb-Zn smelting plant, Veles; 2. Feni smelting plant, Kavadarci; 3. Zletovo Pb-Zn mine, Probistip; 4. Buchim Cu mine, Radovis

MATERIAL AND METHODS

The process of sampling was carried out over a prolonged period (2004-2014). Soil surface samples (0-5 cm depth) were collected at several localities pointed earlier as potential so-called "hot spots" in regards to heavy metal pollution (Figure 1). Samples were located using the Global Positioning

Author's address: Goran Tasev, University Goce Delcev, Faculty of Natural and Technical Sciences, Štip, Krste Misirkov 10-A, R. Macedonia

Paper received: 14.05. 2015

G. TASEV et al. INDUSTRIAL CONTAMINATION OF SOIL RELATED TO SOME ACTIVE....

System, topographic maps (1:25 000) and Track-Maker software. Each sample represents composite material collected at the central sampling point accompanied with at least four points collected around a central one within radius of 1 m towards N, E, S and W directions. Each sample (~0.5 kg) was prepared for analysis and analyzed using emission spectrometry with inductively coupled plasma (ICP-AES) at the Institute of Chemistry, Faculty of Natural Sciences, University "Sts.Cyril and Methodius" Skopje, R. Macedonia. Random order of samples and standards submission to laboratory assured unbiased treatment and precision less than 5%.

Results and discussion

The Veles smelting plant: It used to be the largest Pb-Zn facility in former Yugoslavia with capacity for producing 65000 t of zinc and 45000 t of lead annually and entire production was exported. The anthoprogenic impact in that particular part of the Veles basin has been studied at two regions around former Pb-Zn smelting plant during the 2008, Bashino Selo (village to the north of the smelting plant) and area to south of the smelting plant close to the city. Within the first area were sampled two parallel sections and one section normal to them while at the second area were sampled only two parallel sections (30 m distances between each sample, Figure 2). Concentrations of elements were: $20 \div 1823 \text{ mg} \cdot \text{kg}^{-1}\text{Pb}$, $29 \div 2395 \text{ mg} \cdot \text{kg}^{-1}\text{Zn}$, 28÷65 mg·kg⁻¹Cd, 27÷82 mg·kg⁻¹ Cu, 39÷164 mg·kg⁻¹Ni, 508÷938 mg·kg⁻¹ Mn and 1.6÷3.8% Fe. All of them being quite above the reference values (Table 1 and Figure 3). If an average of Pb in World soils is 35 mg kg⁻¹ [1], in European topsoil 33 mg kg⁻¹ [2] and in topsoil for entire study area 220 mg kg⁻¹[3], it was found that in studied area the Pb average is 34-times higher than in the World, 36.1times higher than European and 5.41-times higher than Macedonian (this region) averages.

In regards to zinc where the average in World soils is 90 mg kg⁻¹ [3], European topsoil 68 mg kg⁻¹ [2] and an average in topsoil for the study area is 280 mg kg⁻¹ [3], it was found that in the studied

area an average concentration of Zn is 19.7-times higher than World average, 26.1-times higher than European and 6.35-times higher than Macedonian average (for this region).

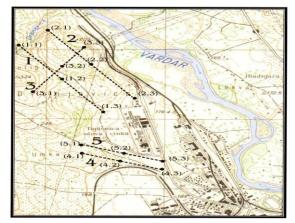


Fig. 2. Spatial distribution of profile lines and sampling points along them

Similar to the previous two heavy metals (Pb, Zn) we analyzed cadmium geochemistry (World average 0.35 mg kg⁻¹ Cd [1], European average 0.12 mg kg⁻¹ Cd [2], an average for the entire study area 7.7 mg kg⁻¹ Cd [3]), and we found that an average concentration of Cd was 120-times higher than the World average, 350-times higher than the European average and higher than Macedonian average (for this region) for 5.45-times.

In the very same manner copper had 2-times higher concentration than the World average of 30 mg kg⁻¹ Cu, 3.53-times higher than European average (17 mg kg⁻¹ Cu) and 1.36-times higher than Macedonian average (44 mg kg⁻¹ Cu), which matches findings by other researchers that very same year [3]. The group that comprises of Cd, Pb and Zn, as chemical elements that have been introduced into the environment through the anthropogenic activities [4], have shown the highest values in so-ils around the Veles smelting plant. That was expected even at the beginning of the study, but tremendously high values exceeded expectations. These findings illustratively are displayed at Figure 3.

					Dutch list standard	Dutch list standard	above standard	below standard
Element	n	Median	min	max	optimal	action	stanuaru	stanuaru
Pb (mg kg ⁻¹)	15	1190	20	1823	85	530	12	3
Zn (mg kg ⁻¹)	15	1778	29	2395	140	720	12	3
Cd (mg kg ⁻¹)	15	42	26	65	0,8	12	15	0
Cu (mg kg ⁻¹)	15	60	27	82	36	190	9	6
Ni (mg kg ⁻¹)	15	116	39	164	35	210	11	4
Fe (%)	15	3,2	1,6	3,8	1,8	-	13	2
Mn (mg kg ⁻¹)	15	841	508	938				

Table 1. Concentrations of metals in soil samples around the former smelting plant in the vicinity of Veles.

Also, after detailed study it was determined that values from respective sampling points were spa-

tially dependent. Namely, as can be seen from the plots and sampling location map, the lowest

TEHNIKA-RUDARSTVO, GEOLOGIJA I METALURGIJA 66 (2015) 3

gher

places

values were determined at topographically hi-

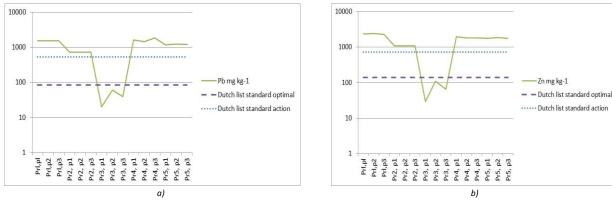


Fig. 3. Measured concentrations of Pb, Zn vs. standard values around former smelting plant near the Veles, Macedonia. (*Note:* Plots *a and b* have logarithmic vertical scale)

This clarifies the correlation between pollution and smoke dust produced by the activity of former smelting plant in Veles.

The FENI smelting plant: The major source of anthropogenic environmental impact in the Tikvesh basin should be the FENI Industries's smelting plant (Figure 4), where environmental concern intensified due to fact that it is located in the hearth of the well-known wine producing Tikveš region. Plant has been operational since 1982 (produced ~ 5000 t of nickel metal annually), in 2005 it was acquired by Cunico Resources and steadily increased production to 16000 t per year. Soil sampling programme around the FENI plant took place at two separate localities, one on the NW of the smelting plant and the other one on the S-SE of the smelting plant. In both cases samples were taken along two parallel profiles and one perpendicular to them (Figure 4). Samples were analyzed to a standard array of heavy elements: Pb, Zn, Cu, Ni, Fe, Cr, Co and Mn (Table 2). Their concentrations were in the range as follows: 16÷31 mg·kg⁻¹Pb, 117÷286 $mg \cdot kg^{-1}Zn$, 13÷24 $mg \cdot kg^{-1}Co$, 42÷119 $mg \cdot kg^{-1}Cu$, $158 \div 292 \text{ mg} \cdot \text{kg}^{-1}\text{Ni}$, $119 \div 236 \text{ mg} \cdot \text{kg}^{-1}$ Cr and $2.24 \div 3.79\%$ Fe.

than those

for

lower ones.

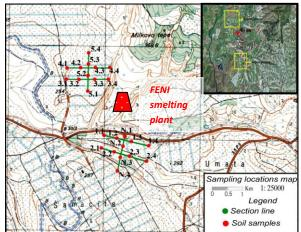


Fig. 4. Sampling locations around the FENI Industries smelting plant, small inset at the right upper corner gives the satellite position of the area.

All of them were significantly above the reference values (Figure 5). Also, the calculated enrichment ratio (measured values over the reference value) speaks itself regarding the level of contamination.

Table 2. Concentrations of metals in soil samples from locations around the active smelting plant FENI in the vicinity of Kavadarci.

	Dutch list Dutch list above belo											
Sample	n	Median	min	max	standard optim.	standard action	standard	standard				
Pb (mg kg ⁻¹)	24	22	16	31	85	530	0	24				
Zn (mg kg ⁻¹)	24	141	117	286	140	720	24	0				
Cu (mg kg ⁻¹)	24	63,5	42	119	36	190	2	22				
Ni (mg kg ⁻¹)	24	219,5	158	292	35	210	24	0				
Fe %	24	3,46	2,24	3,79	1,8	-	0	24				
Ba (mg kg ⁻¹)	23	151,5	0	223	160	625	23	0				
V (mg kg ⁻¹)	24	47	24	75	42	250	0	24				
Cr (mg kg ⁻¹)	24	187	119	236	100	380	24	0				
Co (mg kg ⁻¹)	24	18	13	24	9	240	0	24				

Namely, the enrichment ratios ranged from relatively low 1.873 for Fe, 2.188 for Mn and 3.801 for Cu, through the medium 16.987 for Ni and 3.225 for Zn up to high 1.471 for Pb and the highest

2.823 for Co and 5.0124 for Cr. These increased concentrations, bearing in mind the findings of [5, 6], probably can not be attributed solely to the

anthropogenic input, since they were increased already due to geological composition.

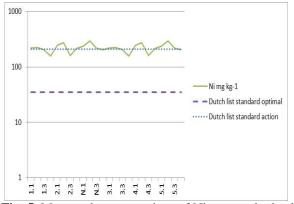


Fig. 5. Measured concentrations of Ni vs. standard values around the Feni-industries's smelting plant

It is probable that the FENI Industry plant, beside certain environmental impact, has not contributed extremely to measured values [5, 6, 7, 8].

The Zletovo Pb-Zn Deposit: Study of environmental impact of the Zletovo mine we have started with airborne dust produced during the primary crushing of ore, when it is released significant amount of dust that poses serious threat to the environment [8, 9, 10]. Analyzes displaying heavy metal concentrations in the dust averaged: 169 mg kg⁻¹ As, 86 mg kg⁻¹Cd, 354 mg kg⁻¹Cu, 10 mg kg⁻¹Ni, 14800 mg kg⁻¹ Pb and 16400 mg kg⁻¹ Zn. All the measured values multiplexed above standard values, except nickel. Enrichment factors ranged from mediate ones such were those for copper of 20.8, cadmium of 28.7, arsenic of 32.5 up to high ones for zinc with 341.7 and lead 925. High concentration levels of heavy metals introduced by deposition from airborne dust and dispersion by wind, pose serious threat to an adjacent environment.

Soil sampling around the Zletovo mine was performed by other researchers but without any systematics and due to it was very hard to prepare complete review, which would reflect real situation regarding soil pollution [11]. We have decided to strengthen that knowledge and performed additional sampling (24 samples) in the vicinity of the Zletovo Pb-Zn mine. Namely, it was determined that representative elements are lead, zinc, iron and manganese and they are given in more details within this paper (Table 6), while elements such Cr, V, Ni, Co have not displayed elevated concentrations (Table 3, Figure 6). An average amount of Pb in the world's soils is 35 mg kg⁻¹ [1], in the European topsoil is 33 mg kg⁻¹ [2], in Macedonia (studied part) is 26 mg kg⁻¹ [12]. As it is obvious from Table 3, lead values ranged from the $42.30 \div 529.66 \text{ mg} \cdot \text{kg}^{-1}$ Pb, while the lowest values were determined near the Zletovo village the highest ones were determined in samples from localities Koritnica, Kiselica and Strmos.

In the main polluted area the average concentration of Pb is 8.6-times higher than the European Pb average and Macedonian average for 10.9times. Although the average content of lead in the topsoil for the entire study area was found to be about 284.36 mg kg⁻¹, there are areas with increased concentration up to 529.66 mg kg⁻¹, although even such values were not above action values by the Dutch list (Table 3; Figure 6).

The average amount of Zn in the world's soils is 90 mg kg⁻¹ [1], in the European topsoil is 68 mg kg⁻¹ [2], in Macedonia (studied part) is 55 mg kg⁻¹ [12]. The highest concentrations of zinc were determined near the Koritnica, Kiselica and Ziganci while the whole range was quite wide starting from 138 mg·kg⁻¹ Zn and ending up to 3240 mg·kg⁻¹Zn. For the main polluted area, the average concentration of Zn is 19.2-times higher than the European Zn average and Macedonian average for 23.7-times. Similarly to the findings for lead, although the average content of zinc in the topsoil for the entire study area was found to be about 1303.5 mg kg⁻¹, there are areas with very high level of contamination (Table 3; Figure 6).

Table 3. Concentrations of particular heavy metals in soil samples from the vicinity of the Zletovo Mine, Macedonia

					Dutch list	Dutch list	Above	Above
Sample	n	min	max	average	(Optimum)	(Action)	optimum	action
Pb (mg kg-1)	24	42,3	529,66	266,5442	85	530	23	0
Zn (mg kg-1)	24	138	3240	1180,333	140	720	23	14
Fe (g kg-1)	24	19.3	76.9	38.70	18	72	24	1
Mn (mg kg-1)	24	643	28000	6707,583	33	330	24	24

The average amount of Fe in the world's soils is 35 g kg⁻¹ [1], in the European topsoil is 21.7 g kg⁻¹ [2], in Macedonia in the considered area is 33

g kg⁻¹ [12]. As it is obvious from the table above (Table 3), we would like to stress out that iron values ranged from the $19.3 \div 76.9 \text{ g} \cdot \text{kg}^{-1}$ Fe.

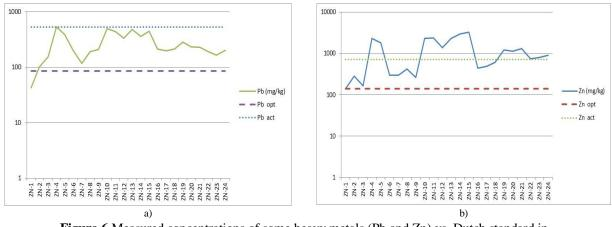


Figure 6 Measured concentrations of some heavy metals (Pb and Zn) vs. Dutch standard in soils around the Zletovo Mine, Macedonia. (Note: all plots have logarithmic vertical scale)

Either the iron haven't shown significantly increased values, the highest ones were recorded for the locations such as Kiselica, Koritnica and Strmos. In the main polluted area the average concentration of Fe is 1.9-times higher than the European Fe average and Macedonian average for 1.2-times. Although the average content of iron in the topsoil for the entire study area was found to be about 40.67 g kg⁻¹, there are areas with increased concentration up to 76.9 g kg⁻¹, although only one value was above action value by the Dutch list.

On the World scale, the range of Mn average contents was calculated at 488 mg kg⁻¹, while for the US soils it is 495 mg/kg [13], in European topsoil is 382 mg kg⁻¹ [2], and in Macedonia in the considered area is averages 650 mg kg⁻¹ [12]. Manganese analyses around the Zletovo mine area have shown the highest concentrations among analyzed elements, ranging from 643 up to 28000 mg kg⁻¹ Mn. In the main polluted area the average concentration of Mn is 14.9-times higher than the European Pb average and Macedonian average for 11.9-times. Although the average content of Mn in the the entire study area was found to be about 7791.75 mg kg⁻¹, there are areas with increased concentration up to 28000 mg kg⁻¹, however all the measured values were above action value by the Dutch list (Table 3).

Here we are dealing with anthropogenic input in soils around the Zletovo mine, which clearly indicates their connection with the processing of lead-zinc ore from the mine.

The Buchim Cu Deposit: The only one active copper mine within the Macedonia was enclosed in ours environmental study. Considering airborne

dust pollution we would like to stress out that the studies on this subject already exists [14, 15, 16], so we used them as representative ones, while interesting Cu and other elements anomalies in soils were given by [8, 17]. Our results, performed on 25 samples from 25 locations including minimal, maximal, average and referent values according to the New Dutchlist (www.contaminatedland.co.uk/std-guid/dutch-l.htm) are shown at Table 4. Distribution of some pollutants is shown at Figure 7a, b. These results are in agreement with those obtained by [18] from the study of soil pollution in the wider region of Radoviš and its environ where As, Cu, Pb, V and Zn were determined as anthropogenetic elements due to the mining and ore processing at the Buchim plant. That is especially accented in the eastern and southwestern parts of the main polluted area around flotation.

High contents of Cu and Pb are not only due to mining works, but also the town works, traffic, industry and developed technological processes which emited higher amounts of these heavy metals in air [14, 15, 16, 18, 19, 20, 21]. An average amount of arsenic in the World's soils of 5 mg kg⁻¹ [1], and European of 12 mg kg⁻¹ [2] has been overcome within entire study area, ranging 13.1–225 mg kg⁻¹ (average 63.904 mg kg⁻¹; Table 4 and Figure 7a).

In several anomalous areas it could be seen that the highest values are in the area closest to the outflow of flotation dam (from 51 to 225 mg kg⁻¹) and so-called Buchim Lake and dry riverbed draining open pit mine and in the south-western part of the area (67.4–82.8 mg kg⁻¹).

Element	n	min	max	Average	Optimum (Dutch list)	Action (Dutch list)	Above optimum	Above action
Al (%)	25	0.72	5.90	2.89	4.7	-	5	0
Fe (%)	25	0.73	5.02	3.15	1.8		21	0
As (mg kg ⁻¹)	25	13.1	225	63.9	29	55	20	7
Cd (mg kg ⁻¹)	25	0.67	17.9	2.19	0.8	12	17	1
$Co (mg kg^{-1})$	25	3.62	22.3	12.4	9	240	22	0
Cr (mg kg ⁻¹)	25	30.1	171	80.7	100	380	6	0
Cu (mg kg ⁻¹)	25	17.8	1734	129	36	190	16	3
Mn (mg kg ⁻¹)	25	165	998	552	33	-	25	0
Ni (mg kg ⁻¹)	25	9.8	69.4	29.5	35	210	5	0
Pb (mg kg ⁻¹)	25	46	3465	288	85	530	19	1
Sr (mg kg ⁻¹)	25	17.6	132	75.8	-	-	0	0
V (mg kg ⁻¹)	25	14	144	83.6	42	250	22	0
$Zn (mg kg^{-1})$	25	88	3438	320	140	720	12	1

Table 4. Statistical data from the soil samples around the Buchim copper mine

According to this, it is evident that the source of high arsenic in this region is directly related to processing of copper ores in the Buchim Mine.

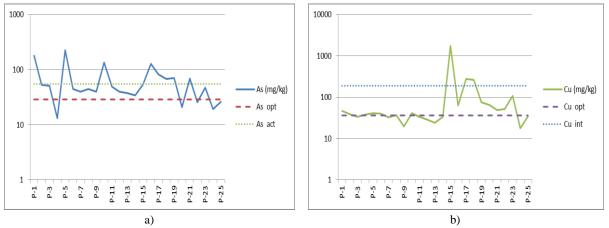


Figure 7. a) Diagram of arsenic distribution in the soil compared with optimal and action values; b) Diagram of copper distribution in the soil compared with optimal and action values

The cadmium range of 0.67–17.9 mg kg⁻¹ (averaging 2.19 mg kg⁻¹) in the topsoil for the entire study area significantly overcome Cd in soils in the World of 0.35 mg kg⁻¹ [1] and in European topsoil of 0.12 mg kg⁻¹ [2]. The average concentration of Cd is more than 18-times higher than the European cadmium average and up to 7.5-13 times more than Macedonian average of 0.16 mg kg⁻¹ (study in 2002, see [22]) and 0.29 mg kg⁻¹ (study in 2005, see [23]). Cadmium concentrations were very high in the topsoils from the copper mine facilities and flotation dam vicinity. These higher contents are the result of anthropogenic origin where cadmium was introduced by mine industrial complexes as it was confirmed elsewhere [24].

Soil contamination by Cu compounds displayed the highest increased levels around Cu mines and smelters [25]. As Cu is only slightly mobile under most soil conditions elevated contents may persist for a long time. The average amount of Cu in the world's soils is 30 mg kg⁻¹ [1], in the European topsoil is 17 mg kg⁻¹ [2] and in Macedonia is 31.8 mg kg⁻¹ [19]. The average amount of Cu in the topsoil for the entire study area is 129.064 mg kg⁻¹, with a range of 17.8–1734 mg kg⁻¹ (Table 4; Figure 7b). In the main polluted area, the average concentration of Cu exceeds the European Cu average by a factor of 15.3 and Macedonian average for 8.2-times. The highest content of copper is present in topsoils from areas of the copper mine drainage dry riverbed close to the mine.

During the processing of ore, probably one part of

that arsenic have been released and distributed into

the adjacent environment.

The average amount of Pb in the world's soils of 35 mg kg⁻¹ [1], in European topsoil is 33 mg kg⁻¹ [2] and in Macedonian is 44.3 mg kg⁻¹ [19] was overcome for the entire study area with an average of 288 mg/kg (range of 46–3465 mg kg⁻¹, Table 4).

The average amount of Zn in the world's soils is 90 mg kg⁻¹ [1, 13], in the European topsoil is 68 mg kg⁻¹ [2] and in Macedonia is 31.8 mg kg⁻¹ [19]. The average Zn amount in the topsoil for the entire study area is 319.8 mg kg⁻¹, with a range of 88–3438 mg kg⁻¹ (Table 4). Similarly to the findings for lead, there are areas with very high level of contamination (Table 4), although all high Cu and Pb contents can not be attributed to mining works, but also can be due to traffic, industry and other processes which aloud emission of higher amounts of these heavy metals [6, 14, 15, 16, 20, 21].

5. CONCLUSION:

The results of this study have shown that at all the localities are characterized by increased values of pollutant heavy metals in soil, which can be attributed to the anthropoghenic influx around the aforementioned mines and related processing facilities. Pollution halo diameter around them sometimes reaches over 20 km. Along common pollutants (Pb, Zn, Cd) around Zletovo mine at lead-zinc and Veles smelting were determined increased concentrations of As, Ag, W, Ni, Co etc., while around the FENI smelting along to Fe and Ni were determined increased values of Cr, V, Co, Mn etc. Increased concentrations, as expected, of Cu, As, Pb, Zn and Cd were determined around the Buchim mine.

REFERENCES:

- [1] Bowen, H. M., *Environmental Chemistry of the Elements*. Academic Press, New York, - pp. 333, 1979.
- [2] Salminen, R., Batista, M.J., Bidovec, M., Demetriades, A., De Vivo, B., De Vos, W., Duris, M., Gilucis, A., Gregorauskiene, V., Halamic, J., Heitzmann, P., Jordan, G., Klaver, G., Klein, P., Lis, J., Locutura, J., Marsina, K., Mazreku, A., O'Connor, P.J., Olsson, S. A., Ottesen, R.T., Petersell, V., Plant, J.A., Reeder, S., Salpeteur, I., Sandstrom, H., Siewers, U., Steenfelt, A. and Tarvainen T., *Geochemical Atlas of Europe. Part 1, Background information, methodology and maps.* Geological Survey of Finland, Espoo, 2005, 526 p..
- [3] Stafilov, T., Šajn, R., Pančevski, Z., Boev, B., Frontasyeva, V. M. and Strelkova, P. L., Geochemical atlas of Veles and the environs. Faculty of Natural Sciences and Mathematics-Skopje, University "Sts. Cyril and Methodius"-Skopje, 2008, 123 p.
- [4] Stafilov, T., Šajn R., Pančevski Z., Boev B., Frontasyeva V. M., Strelkova P. L., Heavy metal contamination of topsoils around a lead and zinc smelter in the Republic of Macedonia. *Journal of Hazardous Materials*, **175**, 896–914, 2010.
- [5] Stafilov, T., Šajn, R., Boev, B., Cvetković, J., Mukaetov, D., Andreevski, M., Geochemical atlas of Kavadarci and the environs. Faculty of Natural Sciences and Mathematics-Skopje, University "Sts. Cyril and Methodius"-Skopje, 2008, 109 p.

- [6] Stafilov, T., Šajn R., Boev B., Cvetković J., Mukaetov D., Andreevski M., Lepitkova S., Distribution of some elements in surface soil over the Kavadarci Region, Republic of Macedonia, *Environmental Earth Sciences*, 61, 1515-1530, 2010.
- [7] Serafimovski, T., Dolenec, T., Tasev, G.,Rogan-Šmuc, N., Dolenec, M. and Vrhovnik, P., Particular Macedonian Tertiary basins: geological features and anthropogenic input. Proceedings of the 2nd Workshop on the UNESCO-IGCP Project "Anthropogenic effects on the human environment in the Neogene basins in the SE Europe", Eds. Bermanec & Serafimovski, Zagreb, Croatia, pp. 43-60, 2011.
- [8] Serafimovski, T., Dolenec, T., Tasev, G., Rogan-Šmuc, N., Dolenec, M. and Vrhovnik, P., Pollution Related With Active Mines In The Eastern Macedonia. Proceedings of the 3rd Workshop on the UNE-SCO-IGCP Project "Anthropogenic effects on the human environment in the Neogene basins in the SE Europe", Eds. T. Dolenec & T. Serafimovski, Ljubljana, Slovenia, pp. 43-60, 2011.
- [9] Walton, C., Philips, D., Serafimovski, T., Siderovski, K., Georgieva, M. and Ivanov, F., Environmental Audit Report, Zletovo Mine. Adam Smith Institute and Ministry of Environment and Physical Planing of the Republic of Macedonia. 2003, 41 p.
- [10] Tasev, G. and Serafimovski, T., Pollution Around The Zletovo Mine, Republic of Macedonia. Proceedings, 2nd Workshop UNESCO-IGCP Project "Anthropogenic effects on the human environment in the Neogene basins in the SE Europe", Eds. Bermanec & Serafimovski, Zagreb, Croatia, pp. 79-86, 2011.
- [11] Sijakova-Ivanova, T. and Paneva-Zajkova, V., Trace elements in the soils in the vicinity of the village of Pisica. (Ed: Boev, B. and Serafimovski, T) 3rd International Workshop on the UNESCO-IGCP Project: Anthropogenic effects on the human environment in Tertiary basins in the Mediterranean, Stip, 21st October 2005, pp. 77-80, 2005.
- [12] Stafilov, T., Balabanova, B. and Šajn, R., Geochemical atlas of the region of the Bregalnica River basin. Faculty of Natural Sciences and Mathematics-Skopje, 2014, 172 p.
- [13] Prasad, A. S., Zinc: An Overview. Nutrition, 11, 93-99, 1995.
- [14] Balabanova, B., Stafilov T., Šajn R., Bačeva K., Distribution of chemical elements in attic dust as reflection of their geogenic and anthropogenic sources in the vicinity of the copper mine and flotation plant, *Archive of Environmental Contamination and Toxicology*, **61**, 173–184, 2011.
- [15] Balabanova, B., Stafilov T., Šajn R., Bačeva K., Total deposited dust as a reflection of heavy metals distribution in area with intensively exploited copper minerals, *Geologica Macedonica*, 25, 1–9, 2011.
- [16] Balabanova, B., Stafilov, T., Šajn, R. and Bačeva, K., Monitoring deposition of anthropogenic introduced elements in air. case study: copper mine environ. 2nd International Workshop UNESCO-IGCP Project:

"Anthropogenic effects on the human environment in the Neogene basins in the SE Europe", pp 67-72, 2011.

- [17] Stojanovska, M., Distribution of heavy and toxic metals in water, sediment and soil in the vicinity of Buchim mine. Bachelor thesis, Faculty of Mining and Geology, Stip, University "Sts. Cyril and Methodius"-Skopje, 2005, 159 p. (in Macedonian)
- [18] Balabanova, B., Stafilov T., Šajn R., Bačeva K., Spatial distribution and characterization of some toxic metals and lithogenic elements in topsoil and subsoil from copper mine environs, *International Journal of Environmental Protection*, 3, 1-9, 2013.
- [19] Stafilov, T., Balabanova B., Šajn R. Bačeva K., Boev B., Geochemical Atlas of Radoviš and the Environs and the Distribution of Heavy Metals in the Air, Faculty of Natural Sciences and Mathematics, Skopje, 2010, 90 p.
- [20] Balabanova B., Stafilov T., Bačeva K., Šajn R., Atmospheric pollution with copper around the copper mine and flotation, Bučim, Republic of Macedonia, using biomonitoring moss and lichen technique, *Geologica Macedonica*, 23, 35–41, 2009.
- [21] Balabanova B., Stafilov T., Bačeva K., Šajn R., Biomonitoring of atmospheric pollution with heavy metals in the copper mine vicinity located near Ra-

doviš, Republic of Macedonia, *Journal of Environmental Science and Health, Part A, Toxic/Hazardous Substance & Environmental Engineering*, **45**, 1504–1518, 2010.

- [22] Barandovski, L., Cekova M., Frontasyeva M. V., Pavlov S. S., Stafilov T., Steinnes E., Urumov, V. Atmospheric Deposition of Trace Element Pollutants in Macedonia Studied by the Moss Biomonitoring Technique, *Environmental Monitoring and Assessment*, **138**, 107–118, 2008.
- [23] Barandovski, L., Frontasyeva M. V., Stafilov T., Šajn R., Pavlov S., Enimiteva V., Trends of atmospheric deposition of trace elements in Macedonia studied by the moss biomonitoring technique, *Journal* of Environmental Science and Health, Part A., 47, pp 2000-2015, 2012.
- [24] Šajn, R., Halamić J., Peh Z., Galović L., Alijagić J., Assessment of the natural and anthropogenic sources of chemical elements in alluvial soils from the Drava River using multivariate statistical methods, *Journal* of Geochemical Exploration, **110**, pp 278-289, 2011.
- [25] Kabata-Pendias, A., Pendias H., *Trace Elements in Soil and Plants*, 3rd ed.; CRC Press, 2001.

REZIME

INDUSTRIJSKA KONTAMINACIJA ZEMLJIŠTA POVEZANA SA NEKIM AKTIV-NIM I ZATVORENIM RUDNIČKIM POSTROJENJIMA U REPUBLICI MAKEDONIJI

GORAN TASEV, Fakultet za prirodne i tehničke nauke, Univerzitet Goce Delčev Štip, R. Makedonija TODOR SERAFIMOVSKI, Fakultet za prirodne i tehničke nauke, Univerzitet Goce Delčev Štip, R. Makedonija Original scientific paper UDC:504.5:669.24/6 (497.7)

432

Nekoliko industrijskih izvora kontaminacije na teritoriji Republike Makedonije, su proučeni, jedan rudnik olova i cinka sa flotacijom, jedan rudnik bakra sa flotacijom i postrojenjem za luženje bakra, kao i jedno staro Pb-Zn topioničko postrojenje u blizini Velesa i jedno Fe-Ni topioničko postrojenje u blizini Kavadaraca. Koncentracije teških metala u "vrućoj tački" Veles su bili opsegu: 20÷1823 mg kg⁻¹Pb, 29÷2395 mg kg⁻¹Zn, 28÷65 mgkg⁻¹Cd, 27÷82 mg kg⁻¹ Cu, 39÷164 mg kg⁻¹Ni, 508÷938 mgkg⁻¹Mn i 1.6÷3.8% Fe, pri čemu su svi bili iznad optimalnih vrednosti prema Holandskom standardu. U blizini fabrike Feni koncentracije teških metala su bile kao što je prikazano: 16÷31 mg kg⁻¹Pb, 117÷286 mgkg⁻¹Zn, 13÷24 mg kg⁻¹Co, 42÷119 mg kg⁻¹Cu, 158÷292 mg kg⁻¹Ni, 119÷236 mg kg⁻¹ Cr i 2.24÷3.79% Fe. Merenja prašine u vazduhu oko rudnika Zletovo su pokazala povećane vrednosti, nekoliko puta iznad standardnih, osim nikla, a faktori obogaćivanja su se kretali od srednjih, kao što su bili oni za bakar od 20.8, kadmijum 28.7, arsen of 32.5 pa sve do visokih za cink od 341.7 i olovo 925. Uzorci zemljišta iz okoline rudnika Zletovo su pokazali sledeće koncentracije: 19.3-76.9 g kg⁻¹ Fe, 643-28000 mg kg⁻¹ Mn, 42.3-529.66 mg kg⁻¹ Pb i 138-3240 mg kg⁻¹ Zn. Na kraju u okolini rudnika bakra Bučim rezultati su pokazali sledeće koncentracije: 13.1÷225 mg kg⁻¹ Ås, 0.67÷17.9 mg kg⁻¹ Cd, 30.1÷171 mg kg⁻¹ Cr, 17.8÷1734 mg kg⁻¹ ¹ Cu, 9.8÷69.4 mg kg⁻¹ Ni, 46÷3456 mg kg⁻¹ Pb, 88÷3438 mg kg⁻¹ Zn, 169÷998 mg kg⁻¹ Mn i 0.73÷5.02% Fe.

Ključne reči: teški metali, kontaminacija, rudnici, anthropogeno, R. Makedonija.