



University of Niš Faculty of Natural Sciences and Mathematics Department of Computer Science

Igor R. Stojanović

NON-ITERATIVE METHODS FOR DIGITAL IMAGE RESTORATION

Ph.D. Dissertation

Niš, November 2013





Univerzitet u Nišu Prirodno-matematički fakultet Departman za račnarske nauke

Igor R. Stojanović

NEITERATIVNI METODI ZA DIGITALNU RESTAURACIJU SLIKA

Doktorska disertacija

Niš, Novembar 2013

Članovi Komisije

dr Predrag Stanimirović, mentor

redovni profesor, Prirodno-matematički fakultet, Univerzitet u Nišu

dr Gradimir Milovanović, član

redovni član SANU

dr Marko Miladinović, član

docent, Prirodno-matematički fakultet, Univerzitet u Nišu

Datum odbrane: ______.

Contents

1	Introduction				
	1.1	The notion of Image Restoration	3		
	1.2	Organization of the Ph.D. dissertation	7		
2	Standard methods for image restoration				
	2.1	Modeling of the process of image formation	11		
	2.2	The Wiener Filter	14		
	2.3	The constrained least-squares filter	15		
	2.4	The Lucy-Richardson algorithm	16		
	2.5	The symmetric minimal rank solution	17		
	2.6	Moment based image reconstruction method	19		
	2.7	Tikhonov and TSVD image restoration methods	20		
3	Nor	n-iterative methods for image restoration	23		
	3.1	Application of the pseudoinverse computation in deblurring	23		
		3.1.1 Preliminaries	24		
		3.1.2 New image restoration method	26		
	3.2	Application of partitioning method on Toeplitz matrices	32		
		3.2.1 Preliminaries and motivation	33		
		3.2.2 Adaptation of the partitioning method	35		
	3.3	Removal of blur in images based on least squares solutions	40		
		3.3.1 Description of the method	40		
	3.4	Image deblurring based on separable restoration methods	45		
		3.4.1 Motivation and description of the method	45		
		3.4.2 The symmetric minimal rank solution	48		
	3.5	Improving the Tikhonov and TSVD image deblurring methods	51		
		3.5.1 Motivation and presentation of the method	51		
4	Experimental and numerical results 55				
	4.1	Application of the pseudoinverse computation in deblurring	56		
	4.2	Application of partitioning method on Toeplitz matrices	61		
		4.2.1 Restoring blur and noise	62		
		4.2.2 Blind deconvolution	70		
	4.3	Removal of blur in images based on least squares solutions	74		
		4.3.1 Application of the method on blurred images	74		
		4.3.2 Application of the method on blurred and noisy images	82		
	4.4	Image deblurring based on separable restoration methods	85		

	4.4.1	Results for Wiener Filter, CLS Filter and SMRS solution
	4.4.2	Results for moment based methods
	4.4.3	Final comparisons
	4.4.4	Application of the method on blurred and noisy images
4.5	Impro	ving the Tikhonov and TSVD image deblurring methods 96
4.6	Comp	arison with the least squares solution

5 Conclusion

103

Chapter 1

Introduction

1.1 The notion of Image Restoration

Recording images is a very frequent event in everyday human life. Due to imperfections in the imaging and capturing process, the recorded image inevitably represents a degraded version of the original scene. The question of removing these imperfections is crucial to many of image analysis and image processing tasks. There exists a wide range of different degradations that need to be taken into account, covering for instance noise, geometrical degradations, illumination and color imperfections, and blur. Image restoration methods are aimed for the reconstruction of the original image from a degraded model.

The field of image restoration has seen a tremendous growth in interest over the last two decades. There are many excellent overview articles, journal papers, and textbooks on the subject of image restoration and identification [2, 5, 6, 26, 32, 43, 44]. A number of various algorithms have been proposed and intensively studied for achieving a fast-recovered and high-resolution reconstructed images see, e.g. [49, 50]. The recovery of an original image from degraded observations is of crucial importance and finds application in several scientific areas including medical imaging and diagnosis, military surveillance, satellite and astronomical imaging, reconstruction of poor-quality family portraits, and remote sensing.

Blurring is a form of bandwidth reduction of an ideal image owing to the imperfect image formation process. It can be caused by a relative motion between the camera and the original scene, or by an optical system that is out of focus. When aerial photographs are produced for remote sensing purposes, blurs are conditioned by atmospheric turbulence, aberrations in the optical system, and relative motion between the camera and the background. Such blurring is not confined to optical images; for example, electron micrographs are corrupted by spherical aberrations of the electron lenses, and computed tomography scans suffer from X-ray scatter.

The field of *image restoration* (also called as *image deblurring* or *image deconvolution*) is concerned with the reconstruction or estimation of the uncorrupted image from a blurred one [6]. Fundamentally, it tries to perform an operation on the image that is the inverse of the imperfections in the image formation system. In the use of image restoration methods, the attributes of the degrading system are assumed to be known a priori.

In practical situations, sometimes may not be able to obtain this information directly from the image formation process. The objective of blur identification is to estimate the attributes of the real imaging system from the observed degraded image itself prior to the restoration process. The combination of image restoration and blur identification is often referred to as blind image deconvolution [49].

Blind deconvolution algorithm based on the total variational (TV) minimization method is extremely effective for recovering edges of images as well as some blurring functions, e.g., motion blur and out-of-focus blur [11]. In the paper [99] the authors present anisotropic regularization techniques to exploit the piecewise smoothness of the image and the point spread function (PSF) in order to mitigate the severe lack of information encountered in blind restoration of shift-invariantly and shift-variantly blurred images. These techniques are demonstrated on linear motion blur and out-of-focus blur. Edge preserving regularization methods, in the context of image restoration and denoising, are presented in [73].

Images are aimed to memorize useful information, but unfortunately the presence of the blur is unavoidable. Motion blur is the effect caused by relative motion between the camera and the scene during image exposure time. Restoration of motion-blurred images has been a fundamental problem in digital imaging for a long time. We assume that the blurring function acts as a convolution kernel or point-spread function $h(n_1, n_2)$ and the image restoration methods that are described here fall under the class of linear spatially invariant restoration filters. It is also assumed that the statistical properties defined by the mean and correlation functions of the image do not change spatially.

Under these conditions the restoration process can be carried out by means of a linear filter of which the point-spread function is spatially invariant, i.e., it is constant throughout the image. These modeling assumptions can be mathematically formulated as follows. If we denote by $f(n_1, n_2)$ the desired ideal spatially discrete image that does not contain any blur or noise, then the recorded image $g(n_1, n_2)$ is modeled by the convolution which is determined using the two-dimensional point spread function $h(n_1, n_2)$ [6]:

$$g(n_1, n_2) = h(n_1, n_2) * f(n_1, n_2)$$

= $\sum_{k_1=0}^{N-1} \sum_{k_2=0}^{M-1} h(k_1, k_2) f(n_1 - k_1, n_2 - k_2).$ (1.1.1)

The symbol * denotes the convolution operation.

The objective of the image restoration is to make an estimate $f(n_1, n_2)$ of the ideal image, under the assumption that only the degraded image $g(n_1, n_2)$ and the blurring function $h(n_1, n_2)$ are given.

The goal of the Ph.D. dissertation is to develop an efficient and reliable methods for digital image restoration or image deblurring using mathematical models to analyze the process of blurring. In this way, we will focus on methods to remove blur caused by uniform and nonuniform motion. They are particularly important in applications related to the removal of blur from X-ray images, in automated number plate recognition systems, with bar code images, LCD televisors and monitors and other areas. This topic is intensively research in recent years, as evidenced by a large number of books, monographs, papers and computer implementation from this field.

One of our main motivations for developing the methods for digital image restoration is applicability in everyday life. Blurring images can be appropriate for generating background effects and image shadows. In our days, creating motion blur in images is something that many image artists, mainly photographers use in order to capture feigned movement. Moreover, two dimensional filtering based on the separable motion blur is also useful for smoothing the effects of the staircase like effect, known as 'aliasing'. The separable anti-alias filtering procedure is efficient on smoothing edges of images and can also round out features to produce highlighting effects.

Also, the process of the de-identification is an interesting application of the motion blur. Advances in imaging devices and web technologies have made it easy to capture and share large amounts of video data over the internet. The effluence of privacy information becomes an important issue in both academia and industry. Examples include the Google Street View, EveryScape, public and private surveillance video, the collection and distribution of medical face databases [30]. De-identification is intended for the elimination of identification information from images and videos, prior to sharing of the data, while keeping as much information on the action and its context. Recognition and de-identification are opposites, the recognition making use of all possible features to identify an object while the de-identification trying to obfuscate the features to thwart recognition. De-identification should be resistant to recognition by humans and algorithms [1]. Three types of videos need de-identification to not compromise the privacy of individuals [1]:

- Casual videos that are captured for other purposes and get shared. For example the images used by Google StreetView, EveryScape, the cameras setup in public spaces that can be viewed over the internet, videos or photos on sharing sites, etc. There is no need to know the identity of individuals who appear in these videos. All individuals should be de-identified irrevocably and early, perhaps at the camera itself.
- *Public surveillance videos* come from cameras watching spaces such as airports, streets, stores, etc. These type of videos usually are displayed on public monitors and a recorded version may be accessible to many people. The types of actions performed by individuals in these videos is important, but not their identities. Consequently de-identification is necessary.
- *Private surveillance videos* come from cameras placed at the entrances of semi-private spaces like offices. These type of videos usually are with higher quality and are likely to have a more detailed view of the individuals. De-identification may not be essential, but could be suggested to take care of possible viewing by non-authorized people.

Also automatic license plate de-identification is an important application [21]. According the above it is important to develop the automated methods for de-identifying individuals or items without affecting the context of the action in the image or in the video. Motion blur can be used for de-identification in the images or in the videos. Because we know the PSF and if necessary we can use the image deblurring methods in the process of identification of the people or actions in the recorded video.

Another practical example where we can use the image deblurring methods are barcode character recognition. Barcodes can be found on numerous items, such as packaged food, books, newspapers and more. There are different ways of reading these bar codes. One way is to use dedicated barcode readers. The second option is to acquire an image of the barcode using the camera that is anyway built into the device and process the image in order to decode the barcode [98]. Reading barcodes by image processing is slower and less reliable than using dedicated barcode scanners, but in some cases they are better. For example, dedicated systems based on reflected laser light do not work for reading barcodes on a monitor screen.

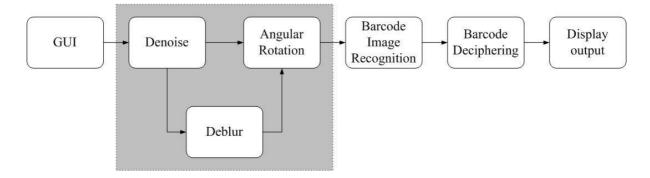


Figure 1.1.1: Barcode character recognition.

Barcode images acquired with cameras sometimes will not have the required quality to be recognized and decoded [98]. Reason for that could be motion blur. Our methods can be use for deblurring of the degraded images, and after that the deblurred image can be use in the image recognition process. The process of the recognition of the barcodes based on the image processing techniques is presented in the Figure 1.1.1. Some of the images may be too blurred and for successful deciphering must be implemented effective deblurred method.

The increasing consumption of liquid crystal displays (LCD) for computer monitors and home use has led to great interest in improvement of image quality especially when we have movements. If we compared with other types of displays as traditional cathode ray tube (CRT), plasma and projection displays, LCDs offer a lower cost, lower power consumption and higher resolution. Despite the great interest in solving the problem, LCDs still suffer from motion-blur the image. LCD motion blur is caused by two factors: the slow liquid crystal response time and the inherent sample-and-hold characteristic of LCD image formation.

With continuous improving of the physical properties of the liquid crystals and with using of method of overdrive is significantly mitigate response time [58]. By this way the problem of motion blur is reduced, but it's not eliminated. In [68, 69] are presented that when response time is 16ms, 70% of the visible motion blur is part of the sample-and-hold property of the LCD display. Sample-and-hold motion blur will be present even with a zero response time. This blur is inherent to LCD image formation causes each pixel to emit approximately constant light through the frame period.

On Figure 1.1.2 is present the case when the object is moving horizontally with a constant velocity and a response time is zero [33]. Since the output at each pixel is held constant light through the frame period the displayed image does not match to the target trajectory predicted by Human Visual System (HVS). The dissimilarity between the eye tracking trajectory and the displayed data corresponds to the motion blur perceived by the human observer.

The methods for reduction of sample-and-hold LCD motion blur can be divided into several groups: back light flashing [24], frame rate doubling (black frame insertion [36], full frame insertion [51, 61]) and data pre-processing (motion-compensated inverse filters (MCIF) [47, 34]). The first method is used from Philips, it's consist of back light flashing at a faster rate than the frame period. With increasing the frame rate reduces the hold time and thus motion blur. MCIF engages estimating the motion and then apply a high pass filter.

Also we assume that the PSF(point spread function) is horizontal (if not, we can approximate the PSF with separable PSF and take its x component). The reason for this is because human eyes give much more consideration to horizontal motions from vertical motions [8].

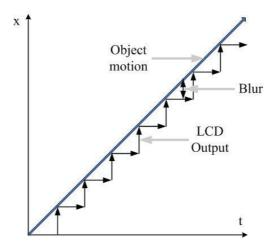


Figure 1.1.2: Position versus frame time.

In order to develop efficient algorithms and methods for reducing LCD motion blur is crucial to developing an accurate model of the occurrence of LCD blur. The model of LCD blurring is introduced in [9] and [68].

The process of degradation of the image is illustrated in Figure 1.1.3, where dynamic discrete content $I_d(x, y, t)$ is shown on the LCD display as $I_s(x, y, t)$. Firstly the image is degraded from the LCD display device, more accurate by sample-hold feature of the LCD device. After that the human visual system (HVS) will be degraded the displayed image and the perceived image is $I_o(x, y, t)$. The eye tracking and low pass filter (LPF) formed HVS.

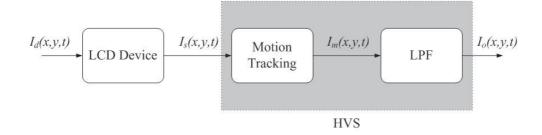


Figure 1.1.3: Process of the perception chain.

Our methods for image restoration can be used as pre-processing technique for reducing of the LCD motion blur. In this approach the signal is pre-processing before it is sent to the display. This means that the frame sampled at time t is $I_c(x, y, t)$ have to process with the method for image deblurring and we get the signal $I_d(x, y, t)$, that is input signal on Figure 1.1.3.

1.2 Organization of the Ph.D. dissertation

Generally, the Ph.D. dissertation is divided on three main parts: Chapter 2, Chapter 3 and Chapter 4. The first one is devoted to the modeling of the process of image formation and presentation of the standard methods of image restoration. The second one deals with the definition and description of the new non-iterative methods for image restoration. And finally, the third one presents experimental results and comparative analysis when we use the new non-iterative methods and standard methods for image restoration.

In the next chapter two commonly used filters for reconstructions of blurred image, namely Wiener filter and the constrained least-squares filter [6] are presented. After them, iterative nonlinear method for image restoration based on the Lucy-Richardson algorithm [26, 27] is shown. Also for image reconstruction we can use as well as the symmetric minimal rank (SMRS) solution of the inverse matrix problem [96]. The restoration methods based on moments (the Fourier and the Haar basis) [42] which are also used are described in this chapter. End of this chapter is devoted to the Truncated Singular Value Decomposition (TSVD) and Tikhonov (TIK) restoration methods [32].

The Chapter 3 consists of the five new non-iterative methods:

- The first method is a direct method for removing uniform linear motion blur from images. The method is based on a straightforward construction of the Moore-Penrose inverse of the blurring matrix for a given mathematical model. The computational load of the method is decreased significantly with respect to other competitive methods, while the resolution of the restored images remains at a very high level.
- The second method is based on an application of the partitioning method for determination of the Moore-Penrose inverse of a matrix augmented by a block-column matrix of arbitrary size. The adaptation of the partitioning method is applicable in the image restoration. The main contribution of the introduced method is a significant reduction in computational time required to calculate the Moore–Penrose inverse of a blurring matrix compared to other known methods for the pseudoinverse computation. The resolution of the restored image remains at a very high level.
- The next method generalizes image restoration algorithms which are based on the Moore– Penrose solution of certain matrix equations that define the linear motion blur. Our approach is based on the usage of least squares solutions of these matrix equations, wherein an arbitrary matrix of appropriate dimensions is included besides the Moore– Penrose inverse. In addition, the method is a useful tool for improving results obtained by other image restoration methods. Towards that direction, we investigate the case where the arbitrary matrix is replaced by the matrix obtained by the Haar basis reconstructed image. The method has been tested by reconstructing an image after the removal of blur caused by the uniform linear motion and filtering the noise that is corrupted with the image pixels. Quality of the restoration is observable by a human eye.
- The following method for reconstruction of blurred images damaged by a separable motion blur can be used after the application of currently developed image restoration algorithms. Our approach is based on the usage of least squares solutions of certain matrix equations which define the separable motion blur. The method uses appropriately selected matrices besides the Moore-Penrose inverse. The method is tested by reconstructing a set of images after the removal of blur caused by uniform and separable motion.
- Previously performed analyzes have confirmed that the method proposed in [83], can be used as a useful tool for improving restorations obtained by other image restoration methods. Continuing investigations in that direction, we investigate the case where arbitrary

matrix is replaced by the matrix obtained by the Tikhonov regularization method or by the Truncated Singular Value decomposition method.

The Chapter 4 is devoted to experimental results and application of methods in some real cases. For comparison of the image restoration methods we use the following criteria: Improvement in Signal to Noise Ratio (ISNR) and Peak Signal to Noise Ratio (PSNR) [6, 26]. The methods are tested on standard images from MATLAB such as Lena, Balrbara, Cameraman etc., and real cases images: X-ray images and images from automated number plate recognition systems. The new non-iterative methods for digital image restoration improve the performance in terms of the quality of the restored images than the standard built-in image restoration methods in the software package MATLAB. Also, the new methods reduces the time required to complete the restoration process compared to conventional methods.

In the final chapter the conclusions with regard to the results obtained in the Ph.D. dissertation are presented. The following are comments on the results, their scientific and practical significance. At the end of this chapter a brief overview of the ideas for future work and possible further research in this and related areas is presented.

Bibliography

- P. Agrawal, P. J. Narayanan, Person De-Identification in Videos, IEEE Transactions on Circuits and Systems for Video Technology 21 No 3 (2011), 299–310.
- [2] M.R. Banham, A.K. Katsaggelos, *Digital image restoration*, IEEE Signal Processing Magazine 14 (1997), 24–41.
- [3] A. Ben-Israel, T.N. E. Greville, Generalized Inverses. Theory and Applications, Second edition, Springer-Verlag, New York, 2003.
- [4] P. Bhimasankaram, On Generalized Inverses of Partitioned Matrices, Sankhya: The Indian Journal of Statistics, Series A 33 No 3 (1971), 311–314.
- [5] J. Biemond, R.L. Lagendijk, R. M. Mersereau, Iterative methods for image deblurring, Proc. IEEE. 78(5) (1990), 856–883.
- [6] A. Bovik, The essential guide to the image processing, Academic Press, San Diego, San Francisko, New York, Boston, London, Sydney, Tokyo, 2009.
- [7] A. Bovik, Handbook of image and video processing, Academic Press, San Diego, San Francisko, New York, Boston, London, Sydney, Tokyo, 2000.
- [8] S. Chan, T.Q. Nguyen, Fast LCD motion deblurring by decimation and optimization, Proceedings of IEEE International Conference on Acoustics, Speech and Signal Processing (ICASSP), (2009), 1201–1204.
- [9] S. Chan, T.Q. Nguyen, LCD Motion Blur Modeling and Simulation, IEEE International Conference on Multimedia and Exposition, (2010), 400–405.
- [10] S. Chan, D. Vo, T.Q. Nguyen, Subpixel motion estimation without interpolation, IEEE International Conference on Acoustics, Speech and Signal Processing, (2010), 722–725.
- [11] T. F. Chan, C. K. Wong, Total variation blind deconvolution, IEEE Transactions on Image Processing 7 No 3 (1998), 370–375.
- [12] S. Chountasis, V. N. Katsikis, D. Pappas, Applications of the Moore-Penrose inverse in digital image restoration, Math. Probl. Eng., Volume 2009, Article ID 170724, 12 pages doi:10.1155/2009/170724.
- [13] S. Chountasis, V. N. Katsikis, D. Pappas, *Digital Image Reconstruction in the Spectral Domain Utilizing the Moore-Penrose Inverse*, Math. Probl. Eng., Volume 2010, Article ID 750352, 14 pages doi:10.1155/2010/750352.

- [14] S. Chountasis, V. N. Katsikis, D. Pappas, Image restoration via fast computing of the Moore-Penrose inverse matrix, Systems, Signals and Image Processing, 2009, IWSSIP 2009.
- [15] S. Chountasis, V.N. Katsikis, D. Pappas, Image Reconstruction Methods for MATLAB Users A Moore-Penrose Inverse Approach, MATLAB - A Fundamental Tool for Scientific Computing and Engineering Applications - Volume 1, ISBN: 978-953-51-0750-7, InTech, doi:10.5772/45811, (2012).
- [16] T. H. Cormen, C. E. Leiserson, R. L. Rivest, C. Stein, Introduction to Algorithms, Second Edition, MIT Press, Cambridge, Massachusetts London, McGraw-Hill Book Company, Boston, New York, San Francisco, St. Louis, Montreal, Toronto, 2001.
- [17] P. Courrieu, Fast Computation of Moore-Penrose Inverse Matrices, Neural Information Processing - Letters and Reviews 8 No 2 (2005), 25–29.
- [18] R. C. Craddock, G. A. James, P. E. Holtzheimer III, X. P. Hu, H. J. Mayberg, A Whole Brain fMRI Atlas Generated via Spatially Constrained Spectral Clustering, Human Brain Mapping 33 No 8 (2012), 1914–1928.
- [19] I. Daubechies, Ten lectures on wavelets, Society of Industrial and Applied Mathematics, Philadelphia, 1992.
- [20] L. R. Dice, Measures of the Amount of Ecologic Association Between Species, Ecology 26 No 3 (1945), 297–302
- [21] L. Du, H. Ling, Preservative License Plate De-identification for Privacy Protection, In Proceedings of ICDAR, (2011), 468–472.
- [22] S. A. Dudani, K. J. Breeding, R. B. McGhee, Aircraft identification by moment invariants, IEEE Trans. on Computers C-26 No 1 (1977), 39–46.
- [23] Y. W. (Daniel) Fan, J.G. Nagy, Synthetic boundary conditions for image deblurring, Linear Algebra Appl. 434 (2011), 2244–2268.
- [24] N. Fisekovic, T. Nauta, H. Cornelissen, J. Bruinink, Improved motion-picture quality of am-lcds using scanning backlight, Proc. IDW, (2001), 1637–1640.
- [25] G. Golub, C. Van Loan, *Matrix Computations*, 3nd Edition, Johns Hopkins University Press, 1996.
- [26] R.C. Gonzalez, R.E. Woods, *Digital Image Processing*, 3rd Edition, Prentice-Hall, 2007.
- [27] R. C. Gonzalez, R. E. Woods, S. L. Eddins, *Digital Image Processing Using MATLAB*, 2nd Edition, Prentice-Hall, 2009.
- [28] F. Graybill, Matrices and Applications to Statistics, second ed., Wadsworth, Belmont, California, 1983.
- [29] T.N.E. Grevile, Some applications of the pseudo-inverse of matrix, SIAM Rev. 3 (1960), 15–22.

- [30] R. Gross, L. Sweeney, J. Cohn, F. d. l. Torre, S. Baker, *Face de-identification*, In A. Senior (Ed.), Protecting privacy in video surveillance, London: Springer-Verlag, (2009), 129–146.
- [31] P.C. Hansen, Regularization Tools version 4.0 for Matlab 7.3, Numerical Algorithms, 46 (2007), 189–194.
- [32] P.C. Hansen, J.G. Nagy, D.P. O'Leary, Deblurring images: matrices, spectra, and filtering, SIAM, Philadelphia, 2006.
- [33] S. Har-Noy, T. Q. Nguyen, LCD Motion Blur Reduction Using FIR Filter Banks, 16th IEEE International Conference on Image Processing (ICIP), (2009), 1305–1308.
- [34] F. H. Heesch, M.A. Klompenhouwer, Spatio-temporal frequency analysis of motion blur reduction on LCDs, International Conference on Image Processing, 4(2007), 401–404.
- [35] M. Hillebrand, C. H. Müller, Outlier robust corner-preserving methods for reconstructing noisy images, Ann. Statist. 35 (2007), 132–165.
- [36] S. Hong, B. Berkeley, S. S. Kim, Motion image enhancement of LCDs, Proc. International Conference on Image Processing. IEEE, (2005).
- [37] R. E. Hufnagel, N. R. Stanley, Modulation Transfer Function Associated with Image Transmission through Turbulence Media, Journal of the Optical Society of America 54 No 1 (1964), 52–60.
- [38] Image Processing Toolbox User's Guide, The Math Works, Inc., Natick, MA, 2009.
- [39] A. Janssons, Deconvolution of Images and Spectra, Second edition, Academic Press, New York, 1996.
- [40] R.E. Kalaba, F.E. Udwadia, Analytical Dynamics: A New Approach, Cambridge University Press, Cambridge 1996.
- [41] R.E. Kalaba, F.E. Udwadia, Associative memory approach to the identification of structural and mechanical systems, J. Optim. Theory Appl. 76 (1993), 207–223.
- [42] S. Karanasios, D. Pappas, Generalized inverses and special type operator algebras, Facta Univ. Ser. Math. Inform. 21 (2006), 41–48.
- [43] A.K. Katsaggelos, editor, *Digital image restoration*, Springer-Verlag, New York, 1991.
- [44] A. K. Katsaggelos, Iterative Image Restoration Algorithms, Digital Signal Processing Handbook, Ed. Vijay K. Madisetti and Douglas B. Williams, Boca Raton: CRC Press LLC, 1999.
- [45] V. N. Katsikis, D. Pappas, A. Petralias, An improved method for the computation of the Moore-Penrose inverse matrix, Applied Mathematics and Computation 217 No 23 (2011), 9828–9834.
- [46] V. Katsikis, D. Pappas, Fast computing of the Moore- Penrose Inverse matrix, Electron. J. Linear Algebra 17 (2008), 637-650.

- [47] M. Klompenhouwer, L. Velthoven, Motion blur reduction for liquid crystal displays: Motion compensated inverse filtering, Proceedings of SPIE-IS&T Electronic Imaging, SPIE, (2004).
- [48] F. Krahmer, Y. Lin, B. Mcadoo, K. Ott, J. Wang, D. Widemann, B.Wohlberg, Blind image deconvolution: Motion blur estimation, In IMA Preprints Series, #2133-5, September 2006.
- [49] D. Kundur, D. Hatzinakos, Blind image deconvolution: an algorithmic approach to practical image restoration, IEEE Signal Process. Mag. 13 No 3 (1996), 43–64.
- [50] R. L. Lagendijk, J. Biemond, Iterative Identification and Restoration of Images, Kluwer Academic Publishers, Boston, MA, 1991.
- [51] BW. Lee, K. Song, DJ. Park, Y. Yang, U. Min, S. Hong, C. Park, M. Hong, and K. Chung, *Mastering the moving image: Refreshing TFT-LCDs at 120 hz*, SID Symposium Digest of Technical Papers. SID, (2005).
- [52] L. B. Lucy, An iterative technique for the rectification of observed distributions, Astronomical Journal 79 No 6 (1974), 745–754.
- [53] P. J. Maher, Some operator inequalities concerning generalized inverses, Illinois J. Math. 34 (1990), 503–514.
- [54] P. J. Maher, Some norm inequalities concerning generalized inverses, Linear Algebra Appl. 174 (1992), 99–110.
- [55] P. J. Maher, Some norm inequalities concerning generalized inverses, 2, Linear Algebra Appl. 420 (2007), 517–525.
- [56] MATLAB 7 Mathematics, The Math Works, Inc., Natick, MA, 2010.
- [57] C. Meyer, Matrix Analysis and Applied Linear Algebra, SIAM, 2000.
- [58] R. I. McCartney. A liquid crystal display response time compensation feature integrated into an lcd panel timing controller, In SID Digest, (2003).
- [59] P. Milanfar, W. C. Karl, A. S. Willsky, A moment-based variational approach to tomographic reconstruction, IEEE Trans. on Image Processing 5 No 3 (1996), 459–470.
- [60] S. Miljković, M. Miladinović, P. Stanimirović, I. Stojanović, Application of the pseudoinverse computation in reconstruction of blurred images, Filomat 26 No 3 (2012), 453–465, DOI: 10.2298/FIL1203453M.
- [61] N. Mishima, G. Itoh, Novel frame interpolation method for hold-type displays, Proc. International Conference on Image Processing, 3 (2003), 1473–1476.
- [62] E. Moore, On the reciprocal of the general algebraic matrix, Bull. Amer. Math. Soc. 26 (1920), 394-395.
- [63] R. Mukundan, S. H. Ong, P. A. Lee, *Image analysis by Tchebychef moments*, IEEE Transactions on Image Processing 10 No 9 (2001), 1357–1364.

- [64] R. Mukundan, Improving image reconstruction accuracy using discrete orthonormal moments, CISST 03 International Conference, (2003), 287–293.
- [65] R. Mukundan, S.H. Ong, P.A. Lee, Some Computational Aspects of Discrete Orthonormal Moments, IEEE Trans. Image Process. 13 No 8 (2004), 1055–1059.
- [66] T. B. Nguyen, B. J. Oommen, Moment-Preserving piecewise linear approximations of signals and images, IEEE Trans. on Pattern Analysis and Machine Intelligence 19 No 1 (1997), 84–91.
- [67] M. T. Noda, I. Makino, T. Saito, Algebraic methods for computing a generalized inverse, ACM SIGSAM Bulletin 31 (1997), 51–52.
- [68] H. Pan, X.-F. Feng, and S. Daly, LCD motion blur modeling and analysis, IEEE Int. Conf. Image Processing, (2005).
- [69] H. Pan, X.-F. Feng, and S. Daly, Quantitative analysis of LCD motion blur and performance of existing approaches, Proc. SID Symp. Dig.Tech. Papers, 36 (2005), 1590-1593.
- [70] M. Pawlak, On the reconstruction aspects of moment descriptors, IEEE Trans. on Information Theory 38 (1992), 1698–1708.
- [71] R. Penrose, A generalized inverse for matrices, Proc. Cambridge Philos. Soc. 51 (1955), 406-413.
- [72] R. Penrose, On a best approximate solutions to linear matrix equations, Proc. Cambridge Philos. Soc. 52 (1956), 17-19.
- [73] V. B. Prasath, A Well-posed multiscale regularization scheme for digital image denoising, International Journal of Applied Mathematics and Computer Science 21 No 4 (2011), 769–777.
- [74] M. A. Rakha, On the Moore-Penrose generalized inverse matrix, Applied Mathematics and Computation 158 (2004), 185–200.
- [75] C.R. Rao, S.K. Mitra, Generalized Inverse of Matrices and its Applications, John Wiley and Sons, Inc, New York, London, Sydney, Toronto, 1971.
- [76] C.R. Rao, A note on a generalized inverse of a matrix with applications to problems in mathematical statistics, J. R. Stat. Soc. Ser. B Stat. Methodol. 24 (1962), 152–158.
- [77] W. H. Richardson, Bayesian-Based Iterative Method of Image Restoration, J. Opt. Soc. Am. 62 No 1 (1972), 55–59.
- [78] M. Savelonas, S. Chountasis, Noise-resistant watermarking in the fractional Fourier domain utilizing moment-based image representation, Signal Processing 90 (2010), 2521– 2528.
- [79] D. C. Schuurman, D. W. Capson, Video-rate eigenspace methods for position tracking and remote monitoring, Fifth IEEE Southwest Symposium on Image Analysis and Interpretation, (2002), 45–49.

- [80] Y. Shi, Q. Chang, Acceleration methods for image restoration problem with different boundary conditions, Appl. Numer. Math. 58 (2008), 602–614.
- [81] N. Shinozaki, M. Sibuya, K. Tanabe, Numerical algorithms for the Moore-Penrose inverse of a matrix: Direct methods, Annals of the Institute od Statistical Mathematics 24 No 1 (1972), 193–203.
- [82] A. Smoktunowicz, I. Wróbel, Numerical aspects of computing the Moore-Penrose inverse of full column rank matrices, BIT Numer. Math. 52 (2012), 503–524.
- [83] P.S. Stanimirović, S. Chountasis, D. Pappas, I. Stojanović, Removal of blur in images based on least squares solutions, Mathematical Methods in the Applied Sciences (2013), DOI: 10.1002/mma.2751.
- [84] P.S. Stanimirović, M. Miladinović, I. Stojanović, S. Miljković, Application of partitioning method on specific Toeplitz matrices, International Journal of Applied Mathematics and Computer Science, Accepted for publication.
- [85] P. S. Stanimirović, I. Stojanović, S. Chountasis, D. Pappas, Image Deblurring Process Based on Separable Restoration Methods, Computational and Applied Mathematics (2013) DOI: 10.1007/s40314-013-0062-2.
- [86] G.W. Stewart, Introduction to Matrix Computation, Academic Press, New York, 1973.
- [87] I. Stojanović, P.S. Stanimirović, M. Miladinović, Applying the algorithm of Lagrange multipliers in digital image restoration, Facta Universitatis, Series Mathematics and Informatics 27 No 1 (2012), 41–50.
- [88] I. Stojanović, P. Stanimirović, M. Miladinović, D. Stojanović, Application of Non- Iterative Method in Image Deblurring, Journal of Computer Science and Control Systems (JCSCS), ISSN 1844-6043, 5 No 1 (2012), 99–102.
- [89] C. H. Teh, R. T. Chin, On image analysis by the methods of moments, IEEE Trans. Pattern Anal. Machine Intell. **10** (1988), 496–513.
- [90] M. R. Teague, Image analysis via the general theory of moments, Journal of the Optical Society of America 70 No 8 (1980), 920–930.
- [91] H. J. Trussell, S. Fogel, Identification and Restoration of Spatially Variant Motion Blurs in Sequential Images., IEEE Trans. Image Proc 1 (1992), 123–126.
- [92] F.E. Udwadia, R.E. Kalaba, An Alternative Proof for Greville's Formula, J. Optim. Theory Appl. 94 (1997), 23–28.
- [93] F.E. Udwadia, R.E. Kalaba, General Forms for the Recursive determination of generalized inverses: Unified approach, J. Optim. Theory Appl. 101 (1999), 509–521.
- [94] G. Wang, Y. Wei, S. Qiao, Generalized Inverses: Theory and Computations, Science Press, 2003.
- [95] Y. Wei, J. Cai, M. K. Ng, Computing Moore-Penrose inverses of Toeplitz matrices by Newton's iteration, Math. Comput. Model. 40 (2004), 181–191.

- [96] Q. Xiao, X. Hu, L. Zhang, The symmetric minimal rank solution of the matrix equation AX=B and the optimal approximation, Electron. J. Linear Algebra 18 (2009), 264–273.
- [97] Z. Xu, On Moore-Penrose inverse of Toeplitz matrices, Linear Algebra Appl. 169 (1992), 9-15.
- [98] S.Yahyanejad, J. Ström, Removing motion blur from barcode images, IEEE Computer Society Conference on Computer Vision and Pattern Recognition Workshops (CVPRW), (2010), 41–46.
- [99] Y. L. You, M. Kaveh, Blind image restoration by anisotropic regularization, IEEE Transactions on Image Processing 8 No 3 (1999), 396–407.
- [100] F. Zhang, Matrix Theory: Basic Results and Techniques, New York: Springer-Verlag, 1999.
- [101] G. Zielke, Report on test matrices for generalized inverses, Computing 36 (1986), 105– 162.
- [102] S. Zohar, Toeplitz matrix inversion: The algorithm of W.R. Trench, J. ACM 16 (1969), 592–601.

Biografija

Igor Stojanović rođen je 01.02.1974 godine u Kumanovu, gde je sa odličnim uspehom završio osnovnu školu i Gimnaziju "Goce Delčev". Studije na smeru za Elektroniku i telekomunikacije na Elektrotehničkom fakultetu u Skoplju upisao je školske 1992/93 godine, a završio ih je 1997 sa odbranom diplomskog rada iz oblasti digitalne obrade signala.

Postdiplomske studije na Elektrotehničkom fakultetu u Skoplju , smer elektronika, upisao je u oktobru 1997 godina. Nakon polaganja predviđenih ispita sa prosecnom ocenom 10, magistrirao je u decembru 2002 sa odbranom magistarskog rada pod nazivom "Pretraživanje JPEG slika i lociranje objekata multirezolucijskom analizom" pod mentorstvom prof. dr Momcila Bogdanova.

Govori tečno engleski, a služi se i francuskim jezikom.

Posle diplomiranja radio je u Sektoru za informacione i komunikacione tehnologije u Upravi carina Republike Makedonije od septembra 1999 do decembra 2007 godina. Radio je na različitim pozicijama: sistem inženjer za operativne sisteme, baze podataka i pomoćnik direktora IKT sektora. Imao je obuke za baze podataka (Oracle i Informix u Sloveniji i Belgiji), Unix administracija (ECS Makedonija), administriranje mreže (Cisco, Belgija, Makedonija i Slovenija). Od Januara 2008 je zaposlen kao asistent na Fakultetu za informatiku pri Univerzitetu Goce Delčev - Štip.

Aktivno je učestvovao u realizaciji projekta "Procena rizika za carinu na zapadnom Balkanu". Projekat je finansiran sa strane Evropske komisije, "Information Society Technologies" - Sixth Framework Programme (2002-2006)).

Akademske doktorske studije iz oblasti Informatike (računarskih nauka) na Prirodno-matematičkom fakultetu u Nišu upisao je školske 2010/11. godine. Oblasti njegovog naučnog interesovanja su restauracija oštećenih slika, obrada slika, digitalna obrada signala, numerička linearna algebra.

Na Fakultetu za informatiku u Štipu izvodio je nastavu iz sledećih predmeta:

- 1. Objektno orijentisano programiranje
- 2. Digitalna logika
- 3. Operativni sistemi
- 4. Arhitektura kompjutera
- 5. Mrežni operativni sistemi

U međuvremenu je napisao i objavio sledeće naučne radove.

(a) Radovi u časopisima koji imaju Impact Factor:

- P. Stanimirović, M. Miladinović, I. Stojanović, S. Miljković, Application of partitioning method in removal of blur in images, International Journal of Applied Mathematics and Computer Science, (IF 2012=1.008) (Accepted).
- P. Stanimirović, I. Stojanović, S. Chountasis, D. Pappas, Image Deblurring Process Based on Separable Restoration Methods, Computational and Applied Mathematics, ISSN: 0101-8205 (Print) 1807-0302 (Online), DOI: 10.1007/s40314-013-0062-2 (IF 2012=0.452).

- P. Stanimirović, S. Chountasis, D. Pappas, I. Stojanović, Removal of blur in images based on least squares solutions, Mathematical Methods in the Applied Sciences, Print ISSN: 0170-4214, Online ISSN: 1099-1476, DOI:10.1002/mma.2751 (IF 2012=0.778).
- S. Miljković, M. Miladinović, P. Stanimirović, I. Stojanović, Application of the pseudoinverse computation in reconstruction of blurred images, Filomat 26(3) (2012), 453-465, DOI: 10.2298/FIL1203453M (IF2012=0.714).
- I. Stojanović, S. Markovski, C. Martinovska, A. Mileva, Application of the progressive wavelet correlation for image recognition and retrieval from the collection of images, Technics Technologies Education Management, ISSN: 1840-1503, 7(4) (2012), 1550-1560 (IF 2012=0.414).
- (b) Radovi u časopisima koji nemaju Impact Factor:
- I. Stojanović, A. Mileva, D. Stojanović, I. Kraljevski, *Image Recognition by Using the Progressive Wavelet Correlation*, International Journal of Image, Graphics and Signal Processing (IJIGSP), ISSN: 2074-9074(Print), ISSN: 2074-9082 (Online), 4(9) (2012), 1-7, DOI:10.5815/ijigsp.2012.09.01.
- I. Stojanović, Z. Zdravev, A. Tasevski, Progressive Wavelet Correlation as a Tool for Recognition of the Images, Journal of Computer Science and Control Systems (JCSCS), ISSN 1844-6043, 5(2) (2012), 33-38.
- I. Stojanović, P. Stanimirović, M. Miladinović, D. Stojanović, Application of Non-Iterative Method in Image Deblurring, Journal of Computer Science and Control Systems (JCSCS), ISSN 1844-6043, 5(1) (2012), 99-102.
- I. Stojanović, P. Stanimirović, M. Miladinović, Applying the Algorithm of Lagrange Multipliers in Digital Image Restoration, FACTA UNIVERSI-TATIS, Series Mathematics and Informatics, ISSN 0352-9665, 27(1) (2012), 41-54.