



International Symposium at Faculty of Medical Sciences – Stip, November 2015

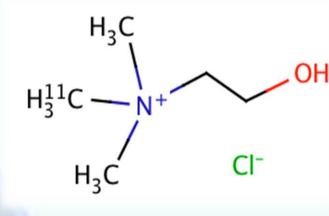
PRODUCTION OF [11C] CHOLINE IN THE UNIVERSITY INSTITUTE FOR PET – **NEW PERSPECTIVE IN DIAGNOSTICS OF PROSTATE MALIGNANCY IN REPUBLIC OF MACEDONIA**

Katerina Kolevska¹, Maja Chochevska¹, Marija Atanasova¹, Maja Velickovska², Filip Jolevski¹, Emilija Janevik-Ivanovska¹

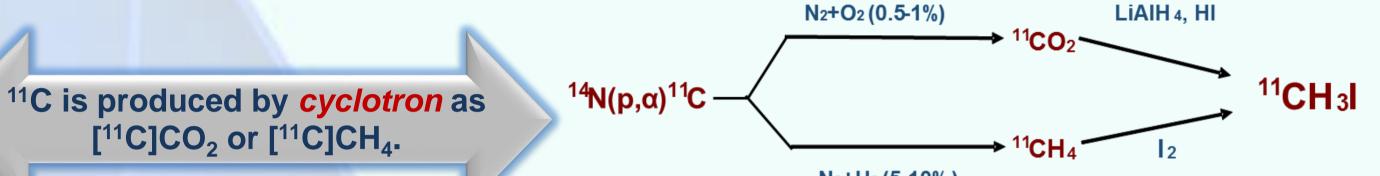
¹Faculty of Medical Sciences, Goce Delcev University Stip, Republic of Macedonia ² Project Unit for implementation of Positron Emission Tomography - PET Center Skopje in RM, Ministry of Health of the Republic of Macedonia

 $[^{11}C]CO_2$ or $[^{11}C]CH_4$.

[¹¹C] Choline injection is radiopharmaceutical for oncological PET imaging of tumors which overexpress choline kinase.



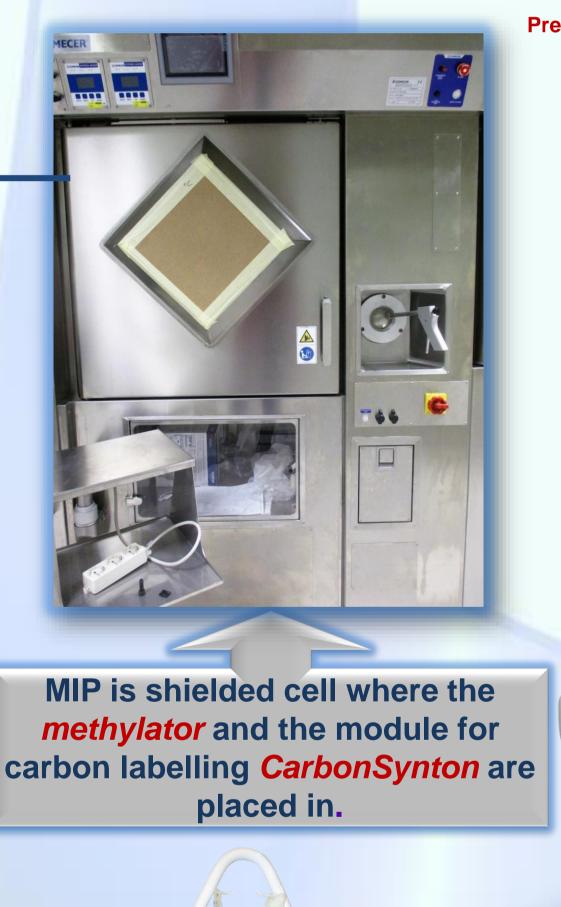
The most important clinical application of this PET radiopharmaceutical is in *prostate cancer* that can be visualized precisely, having differentiated localization located in comparison with benign tissue.





The University Institute for Positron Emission Tomography in Skopje is equipped with a cyclotron GE PETtrace 800 for production of ¹⁸F, ¹¹C, ¹³N and option for solid targets.





N₂+H₂(5-10%)

¹¹C radionuclide, produced as a gas in one of these chemical forms, is being transported through stainless steel tube to the GMP production laboratory, where a hot cell for synthesis of [¹¹C] Choline and a *hot cell for dispensing* are installed.

Precursor – DMAE (Dimethylaminoethanol)



Laboratory for synthesis of **PET**

radiopharmaceuticals.

The automatic compact injector system allows automatic intravenous infusion of radiopharmaceuticals in a radiologically safe manner.

The UI PET Skopje is the first center with all these opportunity in the Balkan region which has full equipment for production of [¹¹C] Choline radiopharmaceutical. In our country where improving the health care system is one of the national imperatives, introducing [¹¹C] Choline PET/CT as diagnostic procedure, will contribute to the strategy for better management of patients with prostate malignancy.

BBST-PC Laminar Flow Hot Cell is equipped with Clio-volumetric dispenser which is designed to dispense both vials and syringes.