

UNIVERSITY OF NOVI SAD TECHNICAL FACULTY "MIHAJLO PUPIN" ZRENJANIN



ITROCONFERENCE^{5.0}

INFORMATION TECHNOLOGY AND EDUCATION DEVELOPMENT

ZRENJANIN, June 2014



UNIVERSITY OF NOVI SAD TECHNICAL FACULTY "MIHAJLO PUPIN" ZRENJANIN REPUBLIC OF SERBIA



INTERNATIONAL CONFERENCE ON INFORMATION TECHNOLOGY AND DEVELOPMENT OF EDUCATION ITRO 2014 PROCEEDINGS



MEÐUNARODNA KONFERENCIJA INFORMACIONE TEHNOLOGIJE I RAZVOJ OBRAZOVANJA ITRO 2014 ZBORNIK RADOVA

ZRENJANIN, JUNE 2014

Organiser of the Conference:

University of Novi Sad, Technical faculty "Mihajlo Pupin", Zrenjanin, Republic of Serbia

Publisher:

University of Novi Sad, Technical faculty "Mihajlo Pupin", Djure Djakovica bb, Zrenjanin, Republic of Serbia

For publisher: Milan Pavlovic, Ph. D, Professor, Dean of the Technical faculty "Mihajlo Pupin", Zrenjanin

Technical preparation and design: **Ivan Tasic, Ph. D, Assistant Professor Dijana Karuovic, Ph. D, Assistant Professor Marjana Pardanjac, Ph. D, Assistant Professor Erika Eleven, M.Sc, Assistant Dusanka Milanov**

Lecturer: Erika Tobolka, Ph. D, Professor

Printed by: Printing office DIGINET ProStudio, Djure Jaksica street, no. 14, Zrenjanin

Circulation: 60

ISBN: 978-86-7672-225-9

By the resolution no. 114-451-970/2014-03, Autonomous Province of Vojvodina Provincial Secretariat For Science and Technological Development donated financial means for printing this Conference Proceedings.

The Conference is supported by the Autonomous Province of Vojvodina, the City Administration of Zrenjanin, The National House of Mihajlo Pupin, Idvor and Organizing Committee for the Anniversary of the "Mihajlo Pupin year".

CIP – Каталогизација у публикацији Библиотека Матице српске, Нови Сад 37.01:004(082) 37.02(082) INTERNATIONAL Conference on Information Technology and Development of Education (2014; Zrenjanin) Proceedings = Zbornik radova / International Conference on Information Technology and Development of Education, ITRO 2014, Zrenjanin, June 2014 = Međunarodna konferencija Informacione tehnologije i razvoj obrazovanja, ITRO 2014 ; [organiser] University of Novi Sad, Technical Faculty "Mihajlo Pupin", Zrenjanin. - Zrenjanin: Technical Faculty "Mihajlo Pupin", 2014 (Zrenjanin: Diginet ProStudio). -VII, 441 str. : ilustr. ; 30 cm Tiraž 60. - Bibliografija uz svaki rad. ISBN 978-86-7672-225-9 1. Technical Faculty "Mihajlo Pupin" (Zrenjanin) а) Информациона технологија - Образовање - Зборници b) Образовна технологија - Зборници COBISS.SR-ID 287020807

ITRO PARTNERS

Chekhov Taganrog State Pedagogical Institute Russia



South-West University "Neofit Rilski" Faculty of Education. Blagoevgrad, Republic of Bulgaria



SOUTH WEST UNIVERSITY "NEOFIT RILSKI"

Faculty of Electrical Engineering and Informatics Department of Computers and Informatics of Kosice Slovak Republic



University Goce Delcev Stip Republic of Macedonia



УНИВЕРЗИТЕТ "ГОЦЕ ДЕЛЧЕВ" ШТИП

THE SCIENCE COMMITTEE:

Milan Pavlovic, Ph.D, Professor, Technical Faculty "Mihajlo Pupin" Zrenjanin, Republic of Serbia – Dean Djordje Herceg, Ph.D, Professor, Faculty of Science, Novi Sad, Republic of Serbia

Marina Cicin Sain, Ph.D, Professor, University of Rijeka, Croatia

Anton Vukelic, Ph.D, Professor, Faculty of Philosophy, Croatia

Ion Dzitac, Ph.D, Professor, Department of Mathematics - Informatics, Aurel Vlaicu University of Arad, Romania

Sashko Plachkov, Ph.D, Professor, South-West University "Neofit Rilski"/Department of Education, Blagoevgrad, Republic of Bulgaria

Sulejman Meta, Ph.D, Professor, Faculty of Applied Sciences, Tetovo, Macedonia

Marta Takacs, Ph.D, Professor, Óbuda University, John von Neumann Faculty of Informatics, Budapest, Hungary

Nina Bijedic, Ph.D, Professor, Applied mathematics, Bosnia and Herzegovina

Viorel Negru, Ph.D, Professor, Department of Computer Science, West University, Timisoara, Romania Mirjana Segedinac, Ph.D, Professor, Faculty of Science, Novi Sad, Republic of Serbia

Milka Oljaca, Ph.D, Professor, Faculty of Philosophy, Novi Sad, Republic of Serbia

Dusan Starcevic, Ph.D, Professor, Faculty of Organizational Sciences, Belgrade, Republic of Serbia Dobrivoje Mihailovic, Ph.D, Professor, Faculty of Organizational Sciences, Belgrade, Republic of Serbia Vesna Srdic, Ph.D, Training College in Kikinda, Republic of Serbia

Zvonko Sajfert, Ph.D, Professor, Technical Faculty "Mihajlo Pupin" Zrenjanin, Republic of Serbia Miroslav Lambic, Ph.D, Professor, Technical Faculty "Mihajlo Pupin" Zrenjanin, Republic of Serbia Miodrag Ivkovic, Ph.D, Professor, Technical Faculty "Mihajlo Pupin" Zrenjanin, Republic of Serbia

Zivoslav Adamovic, Ph.D, Professor, Technical Faculty "Mihajlo Pupin" Zrenjanin, Republic of Serbia

Momcilo Bjelica, Ph.D, Professor, Technical Faculty "Mihajlo Pupin" Zrenjanin, Republic of Serbia

Dragica Radosav, Ph.D, Professor, Technical Faculty "Mihajlo Pupin" Zrenjanin, Republic of Serbia Dragana Glusac, Ph.D, Professor, Technical Faculty "Mihajlo Pupin" Zrenjanin, Republic of Serbia Dijana Karuovic, Ph.D, Assistant Professor, Technical Faculty "Mihajlo Pupin" Zrenjanin, Republic of Serbia

Ivan Tasic, Ph.D, Assistant Professor, Technical Faculty "Mihajlo Pupin" Zrenjanin, Republic of Serbia Branislav Egic, Ph.D, Assistant Professor, Technical Faculty "Mihajlo Pupin" Zrenjanin, Republic of Serbia

Vesna Makitan, Ph.D, Assistant Professor, Technical Faculty "Mihajlo Pupin" Zrenjanin, Republic of Serbia

Marjana Pardanjac, Ph.D, Assistant Professor, Technical Faculty "Mihajlo Pupin" Zrenjanin, Republic of Serbia

Erika Tobolka, Ph.D, Professor, Technical Faculty "Mihajlo Pupin" Zrenjanin, Republic of Serbia Erika Eleven, M.Sc, Assistant, Technical Faculty "Mihajlo Pupin" Zrenjanin, Republic of Serbia

THE ORGANIZING COMMITTEE:

Dijana Karuovic, Ph.D, Assistant Professor, Technical Faculty "Mihajlo Pupin" Zrenjanin, Republic of Serbia- Chairman

Dragana Glusac, Ph.D, Professor, Technical Faculty "Mihajlo Pupin" Zrenjanin, Republic of Serbia Dragica Radosav, Ph.D, Professor, Technical Faculty "Mihajlo Pupin" Zrenjanin, Republic of Serbia Ivan Tasic, Ph.D, Assistant Professor, Technical Faculty "Mihajlo Pupin" Zrenjanin, Republic of Serbia Vesna Makitan, Ph.D, Assistant Professor, Technical Faculty "Mihajlo Pupin" Zrenjanin, Republic of Serbia

Marjana Pardanjac, Ph.D, Assistant Professor, Technical Faculty "Mihajlo Pupin" Zrenjanin, Republic of Serbia

Erika Tobolka, Ph.D, Professor, Technical Faculty "Mihajlo Pupin" Zrenjanin, Republic of Serbia Erika Eleven, M.Sc, Assistant, Technical Faculty "Mihajlo Pupin" Zrenjanin, Republic of Serbia Dusanka Milanov, Technical Faculty "Mihajlo Pupin" Zrenjanin, Republic of Serbia

All rights reserved. No part of this Proceedings may be reproduced in any form without written permission from the publisher.

The editor and the publisher are not responsible either for the statements made or for the opinion expressed in this publication.

The authors are solely responsible for the content of the papers and any copyrights, which are related to the content of the papers.

With this publication, the CD with all papers from the International Conference on Information Technology and Development of Education, ITRO 2014 is also published.

CONTENTS

S. Plachkov, N. Tsankov, A. Tsvetkova STUDENTS' TRAINING THROUGH THE BLACKBOARD LEARN E-PLATFORM 1	l
M. Gogova, N. Koceska THE USE OF QR CODES IN EDUCATION7	7
B. Sobota, F. Hrozek, Š. Korečko, Cs. Szabo EXPERIENCES WITH VIRTUAL REALITY TECHNOLOGIES IN EDUCATION PROCES	1
I. Stojanova, I. Kocev, N. Koceska, S. Koceski MOBILE INTERACTIVE APPLICATION FOR EDUCATION SUPPORT OF PRESCHOOL CHILDREN	5
T. Popkochev STANDARDS FOR DISTANCE LEARNING (EXPERIMENT OF THE SOUTH-WEST UNIVERSITY "NEOFIT RILSKI", BLAGOEVGRAD))
V. Bashovski, N. Koceska, S. Koceski MULTICAMPUS DISTANCE EDUCATION BASED ON VIDEO-CONFERENCING SYSTEM	5
Cs. Szabó, Z. Havlice, V. Szabóová, J. Vízi ON THE ROLE OF USER STORIES IN SOFTWARE ENGINEERING EDUCATION 29	•
M. Kocaleva, I. Stojanovik, Z. Zdravev RESEARCH ON UTAUT APPLICATION IN HIGHER EDUCATION INSTITUTIONS 34	1
E. Panayotova Petkova EFFECTIVENESS OF THE EVALUATION BY COMPUTER TESTS	•
V. Vitanova, T. Atanasova-Pachemska, S. Pachemska STRUCTURAL EGUATION MODELING AND THEIR APPLICATION IN EDUCATIONAL RESEARCH - CASE STUDY OF ICT USAGE IN PRIMARY SCHOOLS IN SOUTH - EAST REGION IN MACEDONIA	1
T. Atanasova-Pacemska, R. Timovski QUALITY VALORIZATION OF UNIVERSITY STUDY PROGRAMS USING LINEAR PROGRAMMING APPLICATION	3
H. Telepovská, Cs. Szabó SWITCHING FROM INFORMIX TO ORACLE IN TEACHING DATABASE SYSTEMS	9
V. Bashovski, S. Koceski TEACHING MODULAR SOFTWARE ARCHITECTURES	1

V. Sarac, T. Atanasova-Pacemska, Z. Trifunov ELECTRONIC TESTS IN HIGH EDUCATION- OPPORTUNITIES AND CHALANGES
A. Kotevski, N. Koceska MOBILE AUDIENCE RESPONSE SYSTEM AS A SUPPORT TOOL IN EDUCATION
B. Sobota, F. Hrozek, Š. Korečko, P. Ivančák VIRTUAL USER INTERFACE
A. Kotevski, C. Martinovska – Bande IMPROVED ALGORITHM FOR TAG-BASED COLLABORATIVE FILTERING81
I. Lazarevski, N. Koceska, S. Koceski SOFTWARE SYSTEM FOR AUTOMATED SUPPORT OF END-USERS
Cs. Szabo, A. Bollin ON A MIXED-UP SCHEDULE FOR TEACHING SOFTWARE QUALITY AND PROJECT MANAGEMENT – AN EXPERIENCE REPORT
Z. Zlatev, R. Golubovski, V. Gicev DATA PROCESSING OF RECORDED MOTION AT SEVEN-STORY HOTEL IN VAN NUYS, CALIFORNIA DURING NORTHRIDGE EARTHQUAKE 1994
A. Risteska, V. Gicev APPLYING THE FUNDAMENTAL LEMMA OF VARIATIONAL CALCULUS TO THE PROBLEM OF THE SMALLEST SURFACES IN ROTATION104
B. Petkovska, B. Delipetrev, Z. Zdravev MOOCS IN HIGHER EDUCATION – STATE OF THE ART REVIEW108
A. Fedorov COMPUTER GAMES' STUDIES IN RUSSIA
E. Yashchuk, E. Zankova ABOUT THE IMPORTANCE OF MONITORING OF TEACHERS' READINESS TO WORK WITH E-LEARNING TECHNOLOGIES
V. Aleksic, M. Ivanovic DIGITAL DIDACTIC GAMES IN ELEMENTARY SCHOOL
T. Sasic, E. Eleven, D. Milanov THE APPLICATION OF INTERACTIVE EDUCATIONAL SOFTWARE IN PRESCHOOL AGES
D. Danilov, N. Matkovic, D. Karuovic INTERACTIVE WHITEBOARD INFLUENCE ON EDUCATION

M. Lutovac, V. Grbic, N. Lutovac, J. Jankov SIGNIFICANCE OF WEB -ORIENTED INFORMATION SYSTEMS FOR E-BUSINESS IN SERBIA
G. Berati, F. Kroni, J. Bushati ADVANCED PARALLEL COMPUTING METHODS FOR MATRIX MULTIPLICATION
G. Jausevac, G. Jotanovic ANALYSIS ICT KNOWLEDGE OF STUDENTS: FACULTY OF TRANSPORT AND TRAFFIC ENGINEERING
M. Lutovac, N. Lutovac, J. Jankov, I. Tasic STABILITY SAFETY and ABUSE of BUSINESS INFORMATION SYSTEM 152
I. Stetsenko, E. Zankova BLENDED LEARNING AS THE INTEGRATION OF TRADITIONAL AND ELECTRONIC EDUCATIONAL MODELS
A. Fedorov ANALYSIS OF THE STEREOTYPES OF SOVIET FILM IMAGE OF THE WAR IN A MEDIA EDUCATION CLASSROOM
B. Zvizdak, D. Karuovic, I. Tasic, D. Glusac THE USE OF SCHOOL WEBSITE FOR MOTIVATION LEVEL IMPROVEMENT 166
K. Dunjic Mandic, R. Karanac, Z.M. Papic EXPOSURE STUDENTS FROM HIGH SCHOOL IN CACAK TO DIGITAL VIOLENCE
J. Simic, G. Mijatov, N. Durakovic, J. Tucakov, Lj. Popovic, D. Sakulski, S. Popov MODELING AND SIMULATION IN DISASTER RISK MANAGEMENT EDUCATION
N. Bubica, I. Boljat TEACHING OF NOVICE PROGRAMMERS: STRATEGIES, PROGRAMMING LANGUAGES AND PREDICTORS
I. Boljat EXPERIMENTAL EXAMINATION of STRUCTURED-MODULAR INSTRUCTION 186
Z. Namestovski, B. Arsovic WEB 2.0 TOOLS IN EDUCATION, THE GAP BETWEEN THE CURRICULUM AND SCHOOL PRACTICE
M. Adedeji Oyinloye DIGITAL REVOLUTION: SCOPE AND INDUSTRIAL APPLICATION OF DATA WAREHOUSING AND DATA MINING

E. Yashchuk, E. Zankova E-LEARNING TRAINING IN THE SYSTEM OF CONTINUOUS PEDAGOGICAL EDUCATION
I. Stetsenko, E. Yashchuk FORMATION OF INFORMATION CULTURE OF PUPILS OF ORGANIZATIONS OF GENERAL EDUCATION
S. Maravic Cisar, R. Pinter, P. Cisar THE GAMIFICATION OF EDUCATION
S. Stankovic I LEARN WITH FUN – EDUCATION FOR THE FUTURE
M. Simic, P. Svircev, N. Tasovac, E. Eleven FACEBOOK IN THE FUNCTION OF IMPROVEMENT OF TEACHING217
A. H. Trtovac, S. Sehovic, A. Konicanin LEARNING MANAGEMENT SYSTEM USING COMPUTERS
E. Tobolka, D. Mihaljica INFLUENCES OF SOCIAL NETWORKS ON LEARNING ENGLISH
A. Felbab, M. Pardanjac, S. Jokic SAFETY AND SECURITY OF CHILDREN ON THE INTERNET
M. Jovanovic, D. Todosijevic, V. Ognjenovic OPEN SEMANTIC ASSESSMENT: A MULTIPLIED CHOICE APPROACH TO E-ASSESSMENT
E. Tobolka, M. Knezevic HOW TO PROTECT ELEMENTARY SCHOOL CHILDREN ON THE INTERNET237
M. Seslija WEB APPLICATION FOR DOCUMENT MANAGEMENT SUPPORT IN HIGHER EDUCATION INSTITUTION
D. Lacmanovic, D. Dobrilovic, Z. Stojanov, J. Pekez, A. Tomovic MODELLING SOFTWARE APPLICATION FOR MONITORING ENERGY EFFICIENCY OF PUBLIC BUILDINGS
V. Odadzic, B. Odadzic EFFECTS OF EDUCATIONAL COMPUTER SOFTWARE ON MOTIVATION AND PERFORMANCE OF STUDENTS IN BIOLOGY
T. Davidov, S. Bosnjak THE SOFTWARE COMPONENTS IN THE BUSINESS APLICATIONS DEVELOPING

V. Ognjenovic, M. Jovanovic, I. Berkovic APPLICATION OF THE DSI FRAMEWORK IN TEACHING GRAPH SEARCH ALGORITHMS	262
M. Milenkovic, K. Vukadinovic, T. Neznanovic, E. Eleven EDUCATIONAL SOFTWARE FROM TRAFFIC	266
T. Krizan, M. Pardanjac, S. Jokic GARDEN SOLAR ENERGY	270
D. Maravic., N. Tesic, E. Tobolka E-LEARNING AND ONLINE CERTIFICATES FOR ENGLISH AS A FOREIGN LANGUAGE	273
S. Vranjes, Z. Zarin, Lj. Pavlovic, M. Pardanjac, D. Letic, S. Milosavljevic EDUCATIONAL COMPUTER SOFTWARE AS A SIMULATION TECHNIQUE- EXAMPLES IN TECHNICAL AND IT EDUCATION	277
Z. Senti, M. Zivkovic, M. Samolovcev, R. Vasic, D. Karuovic THE USE OF ALGODOO IN TEACHING TECHNICAL AND IT EDUCATION - AREA OF TRAFFIC SAFETY	283
B. Popovic, I. Djurovka, J. Dudas, M. Pardanjac INTERACTIVE SIMULATIONS IN TEACHING TECHNICAL AND INFORMATION TECHNOLOGIES EDUCATION	288
I. Grujic, D. Radosav ANALYSIS OF INFORMATION TECHNOLOGY APPLICATION IN THE MUSIC PRODUCTION	294
E. Tobolka, I. Zdrakanovic, D. Danilov APPLICATION AND IMPORTANCE OF INFORMATION TECHNOLOGY IN TEACHING	297
V. Filipov, E. Eleven, Z. Eremic IMPLEMENTATION OF "MOODLE" IN THE SCHOOL SYSTEMS	300
N. Pilipovic, S. Stanisic, S. Babuskov, N. Tatomirov, E. Eleven DEVELOPMENT OF INFORMATION TECHNOLOGIES INFLUENCE ON TEACHING	304
J. Babic, A. Terek, S. Miskovic, E. Eleven CHILDREN SAFETY ON SOCIAL NETWORKS	309
E. Tobolka, U. Gmizic, A. Vlaskalic USE OF MICROSOFT POWERPOINT IN EDUCATION	312
O. Iskrenovic Momcilovic, B. Miljkovic MOODLE - TOOL FOR E-LEARNING	315

Z. Micic, N. Stankovic, M. Blagojevic CLUSTERING OF KNOWLEDGE INNOVATION IN STANDARDIZED "HARDWARE'S" SUBFIELDS OF INFORMATION TECHNOLOGY
E. Tobolka, S. Stanisic, D. Gabor TECHNOLOGIES THAT ARE BEING USED IN E-LEARNING AND ITS EVOLUTION 326
N. Chotaliya, Lj. Kazi, V. Jevtic, I. Berkovic, D. Cockalo, D. Glusac ACCREDITATION OF HIGHER EDUCATION INSTITUTIONS IN INDIA AND SERBIA: COMPARISON OF AUDIT FORMS
Lj. Kazi, B. Radulovic, M. Ivkovic, V. Makitan, B. Markoski WEB APPLICATION FOR PROJECT MANAGEMENT SUPPORT IN INFORMATION SYSTEMS HIGHER EDUCATION
S.Vlacic, S.Rodjenkov-Milinkovic, A.Knezevic, I.Vlacic USE OF THE COMMERCIAL SOFTWARE TOOLS IN THE PREPARATION PHASE OF MILITARY PILOT EDUCATION AND TRAINING
J. Lukic, A. Teofilovic, D. Nedeljkovic, ALIGNING EDUCATION WITH INDUSTRY REQUIREMENTS: BIG DATA ERA
E. Tobolka, M. Simic STUDYING WITH TABLETS
N. Chotaliya, Lj. Kazi HIGHER EDUCATION INSTITUTIONS ACCREDITATION IN INDIA AND GUJARAT STATE OF INDIA
D. Rac THE SCHOOL PRINCIPAL AS A MANAGER AND A LEADER
N. Aleksic, A. Miskovic THE DIFFERENCES BETWEEN THE ATTITUDES AND KNOWLEDGE OF THE BOLOGNA PROCESS AND STUDENT OF ALTERNATIVE PROGRAMS IN ACADEMIA
M. Runic Ristic, S. Mirkov, I. Ristic THE PROCESS OF RECRUITMENT FOR MANAGEMENT AND ENGINEERING PROFESSION: COMPARATIVE ANALYSIS
I. Tasic, D. Mihaljica, V. Srdic, D. Cvetkovic IMPORTANCE OF INFORMATION SYSTEMS IN DECISION-MAKING
M. Grahovac, I. Tasic, D. Cvetkovic, J. Jankov INFORMATION QUALITY IN BUSINESS LOGISTIC SYSTEMS

V. Vela
INCIDENTAL VOCABULARY LEARNING THROUGH READING, A SYNTHESIS OF
THE RESEARCH AND BASIC ASSUMPTIONS IN THE LITERATURE
T. Salii, A. Salii
THE EFFECTIVENESS OF SONG LYRICS IN MOTIVATING STUDENTS IN
ACQUIRING VOCABULARY
R. Osmani
THE WORDS YOU NEED: TARGET VOCABULARY TEACHING STRATEGIES
TO BASIC ENGLISH SKILLS STUDENTS AT SOUTH EAST EUROPEAN UNIVERSITY
R. Serdukov
THE IDEAS OF LEN MASTERMAN AS PHILOSOPHICAL AND METHODOLOGICAL
BASIS OF MEDIA EDUCATION
B. Blagojevic, D. Solesa, N. Kojic
TREND INTERACTION BETWEEN PEOPLE - INTELLIGENT SOPHISTICATED
CONTEXTUAL ENVIRONMENT
J. Jankov, I. Tasic, M. Cockalo-Hronjec
WORK WITH GIFTED STUDENTS IN TEACHING OF TECHNICAL AND
IT EDUCATION
G. Bilic Prijic CHARACTERISTICS OF ONLINE CURRICULUM AND ITS GROUNDING IN
CONTEMPORARY LEARNING THEORIES
CONTEMPORART LEARNING THEORIES
S. Vranjes, D. Radosav, D. Vajic, I. Tasic, D. Letic, E. Eleven
TEACHERS' ADVANCED TRAINING OF TECHNICAL EDUCATION AND
COMPUTER SCIENCE
D. Glusac, D. Milanov, D. Karuovic
E-LEARNING THROUGH KHAN'S EIGHT-DIMENSIONAL FRAMEWORK
M. Kojadinovic
BASICS OF WINDOWS PHONE DEVELOPMENT

DATA PROCESSING OF RECORDED MOTION AT SEVEN-STORY HOTEL IN VAN NUYS, CALIFORNIA DURING NORTHRIDGE EARTHQUAKE 1994

Z. Zlatev, R. Golubovski, V. Gicev

Faculty of Computer Science, Univ. Goce Delchev, Stip, Macedonia Faculty of Electrical Engineering, Univ. Goce Delchev, Stip, Macedonia zoran.zlatev@ugd.edu.mk, vlado.gicev@ugd.edu.mk, roman.golubovski@ugd.edu.mk

Abstract - In this paper, we present digital signal processing of recorded earthquake motions. The paper describes all the techniques used for the whole process of signal processing. From the measured displacements at the ground (first) floor and at the roof of typical seven-story building and their processing, we can get valuable information about the strong ground shaking and the structural response. In many cases, Fourier transform from time to frequency domain provides more information about the signal.

First, using FFT, we transform the measured displacements at basement and at the roof from time to frequency domain. The transformation at basement level, Fb(f), gives us valuable information about the frequency content of the strong ground motion. On the other side, the ratio of the Fourier transform at the roof and at the basement gives us so called transfer function, $H \ Fr \ f \ Fr \ f$, which reveals the natural frequencies of the building.

To accomplish the above tasks, we use the software Labview. Labview enables constructing graphical environment that represents design and analysis of a DSP system in a very minor compared to text – based programming environments. The graphical environment in Labview consists of VI (virtual instrument) which is represented by a Front Panel (FP) and Block Diagram (BD). The BD incorporates the graphical code and the FP provides the user – interface of the program. The Vis is modular and independent, which means they can be run by itself.

I. INTRODUCTION

A. The Building

This seven – story hotel in Van Nuys (VN7SH), California is one of the most studied buildings is southern California [2]. It has been designed in 1965 and constructed in 1966. VN7SH is located in central San Fernando Valley of the Los Angeles metropolitan area.

The building is 18.9×45.7 m in plan. The typical framing consists of columns spaced on 6.1 m centers in the transverse direction and 5.8 m centers in the longitudinal direction. Spandrel beams surround the perimeter of the structure (Figure 1). Lateral forces in the longitudinal (EW) direction are

resisted by interior column-slab frames and exterior column spandrel beam frames [4]. The added stiffness in the exterior frames associated with the spandrel beams creates exterior frames that are roughly twice as stiff as interior frames. The floor system is reinforced concrete flat slab, 25.4 cm thick at the second floor, 21.6 cm thick at the third to seventh floors, and 20.3 cm thick at the roof.

The building is situated on undifferentiated Holocene alluvium, uncemented and unconsolidated, with a thickness of < 30 m, and an age of < 10,000 years [4]. The average shear-wave velocity in the top 30 m of soil is 300 m/s, and the soil-boring log shows that the underlying soil consists primarily of fine sandy silts and silty fine sands.

The foundation system consists of 96.5-cm deep pile caps, supported by groups of two to four poured-in-place 61-cm-diameter reinforced concrete friction piles. These are centered under the main building columns. A grid of beams connects all of the pile caps. Each pile is roughly 12.2 m long and has a design capacity of over 444.82 \times 103 N vertical load and up to 88.96×103 N lateral load.

TABLE 1. PROPERTIES OF THE CONSTRUCTION MATERIALS OF THE VN7SH BUILDING;

(1) POUNDS PER CUBIC FOOT

(2) POUNDS PER SQUARE INCH

(3) KIPS PERS QUARE INCH

Concrete (regular weight, 150 pcf ⁽¹⁾)			
Location in the structure	Minimum specified compressive strength $f_c^{'} - psi^{(2)}$	Modulus of elasticity E – psi ⁽²⁾	
Columns, 1 st to 2 nd floors	5,000	4.2×10^{6}	
Columns, 2 nd to 3 rd floors	4,000	3.7×10^{6}	
Beams and slabs, 2 nd floor	4,000	3.7 × 10 ⁶	
All other concrete, 3rd floor to roof	3,000	3.3 × 10 ⁶	

Reinforcing steel				
Location in the structure	Grade	Minimum specified yield strength f _v - ksi ⁽³⁾	Modulus of elasticity E – psi ⁽²⁾	
Beams and slabs	Intermediate grade deformed billet bars (ASTM A-15 and A-305)	40	29 × 10 ⁶	
Column bars	Deformed billet bars (ASTM A-432)	60	29 × 10 ⁶	

B. The Earthquake Damage

The ML = 6.4 Northridge earthquake of January 17, 1994 severely damaged the building. The structural damage was extensive in the exterior north (D) and south (A) frames (figure 1) that were designed to take most of the lateral load in the longitudinal (EW) direction.

Severe shear cracks occurred at the middle columns of frame A, near the contact with the spandrel beam of the 5th floor (Figs. 1 and 2). Those cracks significantly decreased the axial, moment, and shear capacity of the columns. The shear cracks that appeared in the north (D) frame on the 3rd and 4th floors and the damage to columns D2, D3, and D4 on the 1st floor caused minor to moderate changes in the capacities of these structural elements. No major damage to the interior longitudinal (B and C) frames were observed, and there was no visible damage to the slabs or around the foundation. The nonstructural damage was also significant. The recorded peak accelerations in the building were 0.46g (L), 0.40g (T), and 0.28g (V) at the base, and 0.59g (L) and 0.58g (T) at the roof, along the longitudinal (L), transverse (T), and vertical (V) axes of symmetry (there were no sensors installed on the roof to measure vertical motions) [5].

During Northridge, earthquake five transducers have measured the longitudinal displacements over the seven floors.

The response of VN7SH was recorded by a 13channel CR-1 central recording system and by one tri-component SMA-1 accelerograph, with an independent recording system but with common trigger time with the CR-1 recorder.

The simplicity, uniformity, and symmetry of the building geometry make this building ideal for testing and for calibration of different analysis methods. Instead of the common earthquake several damages, the Van Nuys damage is concentrated at the fourth floor, which makes VN7SH very important for any kind of numerical analyses.

We use digital signal processing via Labview to be known with the crucial characteristics of a seismic excitation like one in California 1994. In a study of the propagation of non-linear waves in a simple, uniform shear beam, caused by incident strong motion pulses, Gicev and Trifunac [2] found that for large ground displacement pulses the maximum permanent strains in the beam occur mainly at the interface of the beam with the soil, while for smaller amplitudes of pulses permanent trains occur closer to the top of the beam. They identified three zones of the permanently deformed beam: (1) a permanently deformed zone at the bottom; (2) an intermediate zone, which is not deformed at its bottom part and is deformed in the top part; and (3) a non-deformed zone at the top of the beam. They found that the occurrence and the development of these zones depend upon the dimensionless excitation amplitudes and the dimensionless frequency of the incident strong motion pulses, and in particular on the conditions that lead to the occurrence of the first permanent strain.

Gicev and Trifunac [2] have also showed that for excitation by near-field displacement pulses, failure can occur anywhere in the building, before the incident wave has completed its first travel from the foundation to the top of the building and back to the foundation.

For large and long strong-motion pulses, only zones 1 and 3 are present in the beam. For large amplitudes and short strong-motion pulses, all three zones can develop and are present. For smaller excitation amplitudes, only zones 2 and 3 exist in the beam.

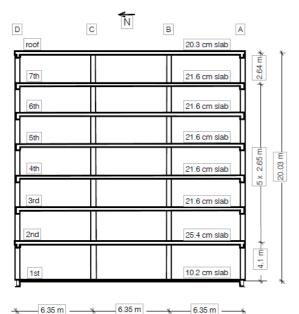




Figure 1. North – South section of the building.

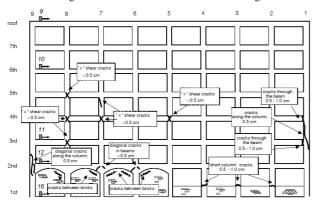


Figure 2. Observed damage at the north view of the building.

II. THE PHYSICS

A. Power Spectrum and Fourier Transform

Spectrum represents a relationship represented by a plot of the magnitude or relative value of some parameter against frequency. Any one of the physicals phenomenon has its own spectrum associated with it, the phenomenon is thermal, hydraulic, electromagnetic, seismic or other.

The Fast Fourier Transforms (FFT) is an algorithm for calculation of Discrete Fourier Transform (DFT) of an input data vector [6]. In fact, FFT is DFT algorithm wich reduces the number of computations needed for N points from $O(N^2)$ to $O(N \log N)$ where log is the base-2 logarithm using periodicity and property. There are several algorithms that can calculate FFT efficiently.

Every phenomenon also has his own quantities and in our case that is time and displacement from longitudinal wave caused by seismic excitation. The quantities are described in time domain, and for every function of time *f*(*t*), an equivalent frequency domain function $f(\omega)$ can be found that specifically describes the frequency - component content (frequency spectrum) required to generate f(t). With other words, the power spectrum answers the question "How much of a signal is at a frequency?" The periodic signal gives peaks at a fundamental and its harmonics. Another way to look at a signal is in discrete time domain, which puts series of values consecutively in time. One can tell something about the behavior of the signal at every moment of time, and make statements for its long - term behavior. However, it is difficult to say anything about how the long - term behavior is related to the short term development of the signal. The Fourier transform views the signal as a whole. It swamps the dimension of time with the dimension of frequency. It can be thought as a combination of slow and fast oscillations with different amplitude. A very strong and slow component in the frequency domain implies that there is a high correlation between the large – scale pieces of the signal in time (macro - structures), while a very strong and fast, oscillation implies correlation in the microstructures. Therefore, if we consider that our signal f(t) represents values in every single moment of time, its Fourier transfer $f(\omega)$ represents the strength of every oscillation in a holistic way in that chunk of time. Each of the two signals is related to one another with the formula:

$$F(\omega) = \int_{-\infty}^{\infty} f(t) e^{-j\omega t} dt \qquad (1)$$

In our case Labview functions for FFT – based signals are the FFT, the Power Spectrum, and the Cross Power Spectrum. With these functions also can be created additional measurement functions such as frequency response, impulse response, coherence, amplitude spectrum, and phase spectrum. The Fourier transform analysis assumes the life of a signal from $-\infty$ to ∞ . Because of that, when an

analysis is carried out for a finite amount of time, it is either assumed that the signal is periodic or that it has a finite amount of energy. The true power spectrum of a signal has to consider the signal from $-\infty$ to ∞ . However, we must consider that we are not always able to observe a signal that way or derive precise functions for it. Virtual instrumentation software is focused on the needs of application and user defined. the Applied mathematics is combined with real - time measurements, which reduce the time for innovation and importantly the time to market and/or time to commercialization of the final products and services that result from research and development using virtual instrumentation approach.

III. LABVIEW RESULTS

The measured displacements from the seismic excitations are longitudinal displacements in matter of time. We collect data from five instruments (channels) shown on Figure 2 (09, 10, 11, 12, 16). Channel 16 is at the basement of the building and channel 09 is at the roof of the building. Analog to this, the displacement is most significant at channel 09. We construct program in Labview to see graphically these displacements. The program has reader of the data files shown in figure 3.

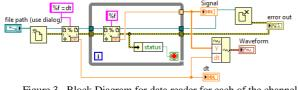


Figure 3. Block Diagram for data reader for each of the channel measurements

Important to mention is that the measurement is with time of 60 seconds and time step dt = 0.02. That mathematically gives 3000nd steps. The time step is defined at the start of each of the measurement files, so, we make a scan function to collect dt and through while-loop build a waveform.

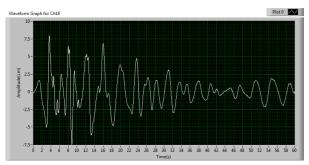


Figure 4. Displacement in matter of time for channel 16 (x-scale represent the time(s), y-scale represent the displacement (cm)).

If we analyze the waveform graph, we can see that in first 24 seconds the amplitudes are high and are going from 5 to 7.5 centimeters.

From the channel 16 to channel 09, the amplitudes are continuously growing and at channel 09, they are highest. So because we are interested mostly of that what is the difference between the basement channel and the roof channel, on figure 5 is represented the displacement at channel 09.

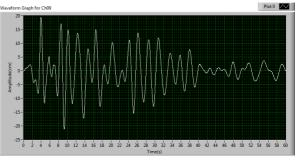


Figure 5. Displacement in matter of time for channel 09 (x-scale represent the time(s), y-scale represent the displacement (cm)).

From figure, 5 can be seen that the displacement is significantly bigger and from 0 to 38 second is between nearly 8 to 20 centimeters that gives us a clue that, metaphorically said, the roof of the building is shaking for 20 centimeters. Important to mention is that these displacements looked from seismic angle are far more complex, and are illustrated in [2].

Next processing that interests us in this paper is the FFT of these signals.

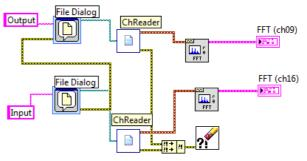


Figure 6. Blog diagram for simultaneously reading the two channels with FFT signal processing

On figure 6, one can see that there are two channel readers connected with FFT spectrum for magnitudes of the signals. There are also two filedialog boxes connected on the channels, and two waveform graphs denoted as FFT(ch09) and FFT(ch16).

The figure 7 and figure 8 represent the FFT of the channel 09 and channel 16 consequently. Now if we take a close look at waveform graph of channel 09 (roof) we will see that for higher displacement we get higher magnitude. The highest peak is at nearly 0.43Hz at magnitude of 3.5.

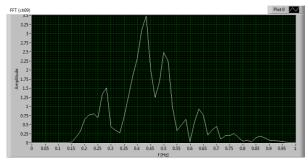


Figure 7. Waveform graph for FFT of channel 09 with x-scale frequency and y-scale magnitude.

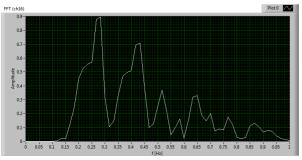


Figure 8. Waveform graph for FFT of channel 16 with x-scale frequency and y-scale magnitude.

The figure 8, waveform graph for channel 16 represent also FFT at displacements in the basement and proves that with smaller displacements there are smaller magnitudes, or, in case of ch16 we have 0.9 magnitude at frequency of 0.28Hz.

The transfer function represents the ratio of the output of a system to the input to the system, in the Laplace domain considering its initial conditions and equilibrium point to be zero. If we have an input function of X(t), and an output function Y(t), we define the transfer function H(s) to be:






Figure 9. Input X(s) and output Y(s) of a transfer function H(s).

The transfer function of a system is the relationship of the system's output to its input, represented in the complex Laplace domain.

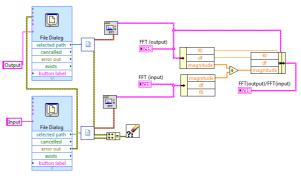


Figure 10. Blog diagram of H(t) transfer function via Labview

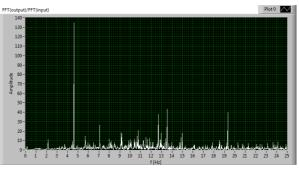


Figure 11. Waveform graph for H(t) transfer function

Figure 10 represent the block diagram for H(t) transfer function, the two channel readers gives the signals to FFT(magnitude) and we divide the output from the input in a waveform graph, figure 11. From the waveform graph, we can see what is like the impulse response of this particular building or the natural frequency of the building. The highest amplitude peak is at nearly 4.5Hz with is crucial in case of a seismic excitation with that proportions.

IV. CONCLUSION

For past three of four decades, scientists are giving efforts on predicting some natural disasters. The fact is that, we still do not know all of the characteristics of these natural excitations, but we can prepare better for them, if we know closely the effects of these disasters in matter of their power. In our case, we speak about seismic excitation that has result with damage to the VN7SH.

With power of numerical methods, mathematical transformations and software digital processing, we can be a little more aware of what kind of damage would be, in scenario like in California 1994. Every building has its own natural frequency. Sometimes it is very important to know this frequency because some buildings are used as fabriques that have some oscillating machines and it can be of crucial importance where in the building will these machines will be located.

Our purpose is to take measurements of the buildings and tell to their builders little more

informations of that how will that building act in worst-case scenario.

Normally this field of investigation is improving more and more, with powerful tools like Labview which is used for these signal processing.

REFERENCES

- [1] A. V. Oppenheim and G. C. Verghese, "Introduction to Communication, Control, and Signal Processing" spring 2010.
- [2] V. Gicev and M. H. Trifunac, "Non-linear earthquake waves in seven-storey reinforced concrete hotel", Report CE 06-03, November, 2006.
- [3] V. Gicev., and M. D. Trifunac,"Permanent deformations and strains in a shear building excited by a strong motion pulse", *Soil Dynamics and Earthquake Engineering*, 26(12), 1149-1160, (2006).

- [4] M. S. Islam, "Analysis of the response of an instrumented 7-story non-ductile concrete frame building damaged during the Northridge earthquake. Professional Paper 96-9, Los Angeles Tall Building Structural Design Council, 1996 Annual Meeting.
- [5] M. D. Trifunac, S. S. Ivanović and M. I. Todorovska, (1999b), "Seven-Story Reinforced Concrete Building in Van Nuys, California: strong Motion Data Recorded Between 7 Feb. 1971 and 9 Dec., 1994, and Description of Damage Following Northridge 17 January 1994 Earthquake, *Dept. of Civil Eng. Rep. CE 99-02*, Univ. of Southern California, Los Angeles, California.
- [6] National Semiconductor Application Note 255, "Power Spectra Estimation", November, 1980.
- [7] S. V. Vaseghi, "Advanced Digital Signal Processing and Noise Reduction, Second Edition", 2000.
- [8] W. H. Press, B.P. Flannery, S.A. Teukolsky, and W.T. Vetterling, "Numerical Recipes", (Cambridge University Press, 2nd Edition) p. 542.

KNOWLEDGE FOR NEW AGE

